

Skandiabanken Technical documentation Open Banking



1	Intr	ntroduction4				
	1.1	Background	4			
	1.2	Status	4			
	1.3	Contact us and channels for communication	4			
2	Tes	st environment and sandbox	5			
	2.1	General information	5			
	2.2	Onboarding of TPP in Test Environment	5			
	2.3	Guidelines for the Test Environment	5			
3	Onl	boarding of TPP in Production Environment	5			
	3.1	Process overview	5			
	3.2	Create an account in the portal	6			
	3.3	Adding a colleague to your consumer organization	6			
	3.4	How top setup your apps and subscriptions	6			
4	Sec	curity and authentication of TPP including SCA of PSU	10			
	4.1	OAuth2	10			
	4.2	Request Access code and ultimately Access token	10			
	4.3	Identification of the PSU	13			
5	Ger	neral information about API invocation	14			
	5.1	Gateway	14			
	5.2	Headers for API invocation	14			
6	AIS	3 2.0.0 – operations	15			
	6.1	Introduction	15			
	6.2	Overview of available accounts and customers	15			
	6.3	Get Account List	16			
	6.4	Get Account Details	19			
	6.5	Get Balance List	22			
	6.6	Get transaction list of an account	25			
	6.7	Get Transaction details	29			
7	PIS	2.0.0 - operations	33			
	7.1	Introduction	33			
	7.2	Post Payment initiation request	34			
	7.3	Get Payment information	40			
	7.4	Payment Cancellation Request	43			
	7.5	Get Payment status request	46			
	7.6	Start the authorization process for a payment	48			
	7.7	Create Signing Basket	51			
	7.8	Get Basket Status	55			

Page 3/64

skandia:

	7.9	Post authorisation for signing basket	57
8	PIIS	5 1.0.0 - Operations	60
		Confirmation Of Funds	
9	Fall	back Solution	63
10) D	ocument revision history	63



1 Introduction

Welcome to Skandiabanken Open Banking-solutions!

1.1 Background

This document and information found at our information-site is created to provide the information you need to access our APIs. If you have questions or suggestions, you are welcome to contact us here.

Info site: www.skandia.se/openbanking

Portal: https://developer.skandia.se/open-banking/core-bank/
Test-Portal: https://developer.test.skandia.se/open-banking/core-bank/

This document is found on the information site. A glossary of abbreviations and acronyms is also found on the information site.

1.2 Status

This section will clarify what we have in place and the status of the functionality. Please read the rest of this documentation for further information and details.

Functionality	Available	Comments
SCA	Yes	A redirect solution using Swedish BankID.
		We are investigating embedded/decoupled solutions.
TPP-identification	Yes	We support eIDAS/QWAC.
(eIDAS)		QSealC is currently not required but we are investigating it.
Relevant standards	Yes	Berlin Group NextGenPSD2 Framework version 1.3.3
		OAuth2 including OpenID Connect
		TLS 1.2
AIS	Yes	Payment account information for private customers over 18 years is available for 90 days.
		We have no business customers with payment accounts.
PIS	Yes	Domestic transfer with same or future date is available aswell as bill
		payments, international payments and signing basket.
PIIS	Yes	

During the timespan 04:00-04:30 each day our service provider restarts services and servers, which has impact on performance on all our channels (Online, App and Open Banking). For you to get the best experience, and in the end our common end customers, we recommend that during that time not to schedule batch calls. Response times will be much longer, and error rate will be higher. We apologize for this but we want to give you as much insight as possible to obtain the best possible service.

1.3 Contact us and channels for communication

If you have questions, feedback or general problems you are welcome to contact us via mail openbanking@skandia.se. This mailbox is mainly monitored during business hours. Please use this for technical questions or business inquires.

If you have very urgent issues outside business hours, please contact our customer and TPP support: https://www.skandia.se/kontakta-skandia/kontakta-oss/.

Mainly use phone: +46771555500 Open hours 06-24 all days, year around.



2 Test environment and sandbox

2.1 General information

We currently support testing of the same services as we have in production:

- AIS
- PIS, both transfers and payments
- PIIS, Confirmation Of Funds

To be able to use the test environment you need:

- Test or production eIDAS-certificate. If you use a test-certificate:
 - The certificate must be issued by a publicly trusted CA. No self-signed certificates will be accepted.

 - The certificate must contain a QC Statement with the PSD2 roles that you intend to use.
- A test BankID. (Swedish BankID is currently the only supported SCA).
 - The BankID client must be configured as a test BankID client. More info about how this is done is available at demo.bankid.com

2.2 Onboarding of TPP in Test Environment

The process of onboarding in the Test Portal is the same as onboarding in the Production Environment but with a few exceptions.

- 1. You reach the test portal at https://developer.test.skandia.se/open-banking/core-bank/
 - a. You will have to create separate users for the Test and Production Portals.
 - b. Since there are separate users you will receive different Client-Ids in Test and Production.
- 2. You only need a test eIDAS-certificate and not a production certificate.
 - a. You can use your production certificate, but it is not necessary.

Except for the above differences you can follow the instruction in 3 Onboarding of TPP in Production Environment when onboarding in the Test Environment.

2.3 Guidelines for the Test Environment

There is a limited number of test PSUs in the environment, please contact openbanking@skandia.se after onboarding to receive specific test PSU to run test on.

The account numbers used in testing must follow the logic of real accounts. You can therefor not test transfers to made up accounts.

Notice that other TPPs also can see the test PSUs transactions history. Any account numbers used in testing can therefore be seen by other TPPs.

3 Onboarding of TPP in Production Environment

3.1 Process overview

Note that all this applies for the production environment.

This section provides a process overview how a TPP can gain access to our production environment including portal and API gateway.

- 1. Get an approval from a local NCA (Finansinspektionen in Sweden) as an AISP or PISP. If you are a bank you already have an approval.
- 2. Obtain a production eIDAS-certificate from a QTSP. QWAC is required.
 - a. Note 1: you cannot use a CA root certificate
 - b. Note 2: you cannot use a test certificate
- 3. Register in our portal and create apps and subscriptions. You will need the public key of your production eIDAS QWAC certificate in this process.
- 4. When you add a subscription to an app there will be a manual step for us to grant your app access. You will receive an e-mail when your app is granted access.
- 5. You can access the APIs (AIS and/or PIS) your certificate allows you to invoke



Business partners have a similar process which is not covered in this documentation.

3.2 Create an account in the portal

Browse to the portal (https://developer.skandia.se/open-banking/core-bank). We strongly recommend that you use Firefox as a browser when using the portal.

Step by step to register an account

Navigate to the portal.

Click the "CREATE ACCOUNT" button (top right corner). Enter the fields:

- user name (please make a note of the selected user name, it is required for login)
- email address (will be used for communication with your organization)
- first name
- last name
- phone (optional but recommended)
- consumer organization (defines the name of the collective under which client applications will be created)
- password and confirm password and captcha
- 1. Press the "Sign up" button
- 2. Open the email received from the portal and follow the activation link
 - Following the activation link of the e-mail, the user account becomes enabled
- 3. Login using the username and password selected by you

3.3 Adding a colleague to your consumer organization

It is possible to invite additional users to your consumer organization. This can be done while logged in as the consumer organization owner/creator or if you possess the administrator role of that specific consumer organization.

The new user is invited using an e-mail address. An e-mail containing a registration link is sent to the provided e-mail address. If the e-mail is registered to an existing user account, following the link will add that user to the specific consumer organization. If the e-mail is previously unused, following the link will require the user to step through the process for creating an account except that no new consumer organization needs to be created.

3.4 How top setup your apps and subscriptions Product

The API Products view provides an overview of the products available in the portal. A product acts as a collection of APIs. To enable invocation of an API, you must subscribe with an app to a product's plan containing the desired API.

API

An API is a set of functions and procedures allowing the creation of applications that access the features or data of an operating system, application, or other service. The API can be protected by various security mechanism, including, but not limited to, Client-Id identification, MTLS and OAuth.

We expose a set of APIs which makes it possible for third parties to create applications using payment account information and payment initiation.

Plan

A plan represents a collection of APIs from a specific product. Subscribing to a plan allows the consuming app to invoke the APIs included in the plan given the correct security protocols are satisfied. A plan can contain terms of the usage of its APIs, including invocation rate limits and debit.

Apps

Apps are the components that are used to invoke the APIs. An app has its own set of security credentials, Client-Id and client secret. To create an app, navigate to the apps page and click the "Create new app" button.



To create an app, the following fields are required:

Field	Comment			
Title	The name of the app (only visible to you and us)			
QWAC Certificate	Paste the content of the public part of your eIDAS QWAC x509 Certificate in PEM format with base 64 encoding. Please provide PEM encapsulation (BEGIN CERTIFICATE, END CERTIFICATE) on separate lines with the base 64 encoded certificate on a single line between the encapsulations. This certificate will be used for both MTLS and to determine your TPP accessibility.			
	The certificate should contain the whole certificate chain.			
QSEAL Certificate (optional)	Paste the content of the public part of your eIDAS QSEAL x509 Certificate in PEM format with base 64 encoding.			
	We currently do not validate QSEAL but will do later, by entering this field the process will be easier for you when we require QSEAL.			
	The certificate should contain the whole certificate chain.			
Application OAuth Redirect URL(s)	A list of redirect urls to be used in the OAuth Authorization code flow. These addresses will be used to receive the authorization code required when claiming the access token for the API invocation.			
	The url:			
	 Must follow the format (?=\w+:\V/?*?\w+) Cannot contain intermediate white spaces 			
	There is a timeout for how long an authorization code is valid, and that's 60 seconds. If it takes longer than that to replace it with an access token, you will get the error message authorization code is invalid or expired.			
Sign Redirect Url (optional)	The provided url will be used when redirecting the user after a successful payment. If no value is provided, the user will maintain at the default page after signing a payment.			
	The url: • Must follow the format (?=\w+:\\\'?*?\w+) • Cannot contain intermediate white spaces			

-----BEGIN·CERTIFICATE----- CRUS
MIIHODCCBoigAwIBAgIKBllyT7rSlPwDBDANBgkqhkiG9w..... CRUS
-----END·CERTIFICATE----- CRUS

Above: example of a correctly PEM-formatted public part of a QWAC Certificate

After creating an app, Client-id and client secret will be provided. Take note, this is the only time the client secret will be shown for you. It is possible to reset the client secret by navigating to apps, select an app, click subscriptions, select the menu present in the top right corner of the credentials window and click reset client secret.

It is possible to update an app. Updating an app requires the same input parameters as when creating it. However, it is not possible to change the QWAC Certificate provided when the app was initially created. I.e. if you desire to use another QWAC Certificate, a new app must be created, entailing a new client id and client secret. This is for example how you as a TPP handle updating a certificate about to expire.

Step by step to invite a user to your Consumer Organization

- 1. While logged in, view the "Organization" label on the right side of the top menu.
- 2. Ensure that the selected consumer organization is the one that you wish to invite a new member to by observing the name displayed under the organization label.



- 3. Click the "Organization" label on the right side of the top menu.
- 4. Click "My Organization" from the drop-down-menu.
- 5. Ensure that you are in the correct consumer organization by viewing the name displayed in the top left corner.
- 6. Click the green "Invite" button on the right side of the screen.
- 7. Provide the e-mail address of the member you wish to invite (existing or new user).
- 8. Assign a role that the new member should possess.
 - a. Administrator Manage members, apps and subscriptions of this consumer organization.
 - b. Developer Manage apps and subscriptions of this consumer organization.
 - c. Viewer View apps and subscriptions of this consumer organization.
- 9. Click "Submit"
- 10. Once the e-mail is received by the new member, the activation link should be followed to activate the invitation.

Step by step to create an App

- 1. While logged in, click the "APPS" label from the top menu
- 2. Click the "Create new app" button
- 3. Enter mandatory fields title, QWAC-certificate¹, application OAuth redirect URL(s) (minimum 1) and click the 'Submit' button
- 4. Take note of the API Key (Client-Id) and Secret and click the "Continue" button

Step by step to update an App

- 1. While logged in, click the "APPS" label from the top menu
- 2. Select and click the App to edit
- 3. Click the three vertical dots in the top right corner and select "Edit" from the drop-down menu
- Change any of the available fields, including title, application OAuth Redirect URL(s) and Sign Redirect Url.
- 5. Click the 'Submit' button

Step by step to reset client secret

- 1. While logged in, click the "APPS" label from the top menu
- 2. Select and click the app to which you would like to reset client secret
- 3. Click the "Subscription" link located below the app name
- 4. Click the three vertical dots located in the top right corner of the credentials window and select "Reset Client Secret" from the drop-down menu
- 5. Click the "Reset" button
- 6. Check the 'Show' checkbox at to the top of the page
- 7. Take note of the new client secret

Step by step to delete an App

- 1. While logged in, click the "APPS" label from the top menu
- 2. Select and click the app to be deleted
- 3. Click the three vertical dots in the top right corner and select "Delete" from the drop-down menu
- 4. Click the "Delete" button

¹ The eIDAS-certificate holds authorization/the role you have a regulates if you can access AIS and/or PIS. If you as an ASIP creates an app/subscription for PIS the subscription will be denied.



Subscription

A subscription defines a connection between a plan and an app. The plan defines the how and what of the subscription, including what APIs and how the APIs are accessible. The app defines the which of the subscriptions and hence details what credentials that are to be used against the gateway when attempting to invoke any of the APIs. Without a valid subscription, an app can never invoke a published API in the production environment.

To subscribe to a plan, go to the product overview page, select a product, click the plan you desire to subscribe to. Choose the App to which the subscription should be created for and confirm the subscription.

The act of requesting a new subscription will require a manual approval from us before the client app is enabled to invoke the API. It is possible to track the approval status by navigating to the app's subscriptions overview. If you know in advance that you need to get a fast approval, please contact us via mail and let us know a business day ahead.

Step by step to create a subscription

- 1. While logged in, click "API PRODUCTS" from the top menu
- 2. Select and click the product that the subscription should regard
- 3. Select and click the 'Subscribe' button of the desired Plan
- 4. Select and click the 'Select App' button of the desired app
- 5. Overview the subscription details and press the "Next" button
- 6. Click the "Done" button

Step by step to view Subscription status

- 1. While logged in, click the "APPS" label from the top menu
- 2. Select and click the app to which the subscription belongs to
- 3. Click the 'Subscription' link located below the app name
- 4. View the status of subscriptions in the subscriptions window

Step by step to remove a Subscription

- 1. While logged in, click the "APPS" label from the top menu
- 2. Select and click the app to which the subscription belongs to
- 3. Click the "Subscription" link located below the app name
- Click the three vertical dots located to the right of the specific subscription located in the Subscriptions window
- 5. Select "Unsubscribe" from the drop-down menu
- 6. Click the "Unsubscribe" button



4 Security and authentication of TPP including SCA of PSU

4.1 OAuth2

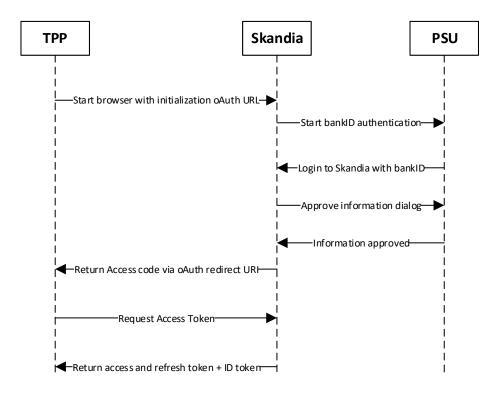
We use OAuth 2.0 for authentication and authorization. Our APIs are protected by the OAuth Authorization Code Grant type which is depicted in detail at https://oauth.net/2/.

4.2 Request Access code and ultimately Access token

To enable you access to the PSU:s accounts the PSU need to be authenticated by us. This is performed using a redirect approach. We are however investigating supporting other approaches such as decoupled and embedded. Swedish BankID is currently the only supported SCA.

4.2.1 Authorization flow using redirect for authentication

This section provides information how to perform SCA with the redirect solution.



- 1. The authentication of the PSU starts upon request from you (TPP). You need to provide your Client-Id, a redirect URI and requested scopes.
- 2. The PSU gets identified using Swedish BankID (*note 1)
- 3. We display an information dialogue to the PSU. The PSU simply clicks OK. (*note 2)
- 4. If BankID sign and PSU clicked OK in the information dialogue, we return an access code to the redirect URI provided by you
- 5. TPP can now request access token using the access code and client secret

Note 1:

If the PSU cancels/aborts the authentication with BankID or the authentication in BankID fails for some reason, we will show a default error page to the PSU. Currently we cannot redirect to an URI's given by you.

Note 2:

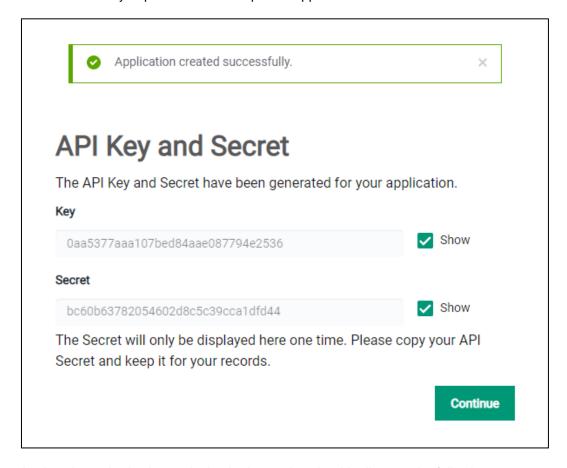
If the PSU choose to click cancel in the information dialogue Skandia will use the redirect URI given by the TPP with an added query parameter indicating an error.

Ex. <redirect_uri>?error=access_denied&description=null



Applying the OAuth 2.0 Authorization code grant type:

Use the Client-Id and client_secret received when you created the App in the developer portal along with the redirect uris that you provided for that specific App.



Against the authorization endpoint the invocation should adhere to the following structure:

HTTP Method: GET

Parameters

reponse_type: code

client_id: The client_id of your created App in the portal, denoted Key in the image above.

redirect_uri: A redirect uri that you have provided for the App in the portal. You cannot have a '/' as the last character in the url, because it will be removed by the system.

scope: Should at least contain the API specific scope, i.e. psd2.aisp for AIS or psd2.pisp for PIS, and the openid scope. You must call on the format "scope=openid+psd2.aisp+psd2.pisp". The '+'-sign can be substituted with '%20'.

state: A random string that should be validated to be identical in the redirect return after the user authorizes the app.

Example Authorization Request:

HTTP Method: GET

Endpoint:

https://fsts.skandia.se/as/authorization.oauth2?response_type=code&client_id=0aa5377aaa107bed84aae087794e2536&redirect_uri=https%3A%2F%2Flocalhost/&scope=psd2.aisp%20openid&state=ca17f9d039024a789493641d8cdbba14

Note:

For production environment use: fsts.skandia.se For test environment use: fsts.ctx.skandia.se



Against the token endpoint the following structure should be used:

HTTP Method: POST

Content-Type: application/x-www-form-urlencoded

Body Parameters

grant_type: authorization_code

code: Access code received in the redirect as a result of the authorization request.

redirect uri: Same redirect uri that was used in the authorization request.

client_id: The client_id of your created App in the portal, denoted Key in the image above.

client_secret: The client_secret received when creating the App, denoted Secret in the image above.

Example Token Request:

HTTP Method: POST

Endpoint: https://fsts.skandia.se/as/token.oauth2
Content-Type: application/x-www-form-urlencoded

Body

grant_type=authorization_code&code= 661e9996602e47f7b23039a441c91061&redirect_uri= https%3A%2F%2Flocalhost/&client_id= 0aa5377aaa107bed84aae087794e2536&client_secret=

bc60b63782054602d8c5c39cca1dfd44

4.2.2 Token types and its uses

To access the PSD2 APIs you need a valid access token. The access token is a short-lived token valid only for a short time. If the access token has expired, you use the refresh token to get a new access token.

The access token is valid for 15 minutes. After 15 minutes you will get 401/Unauthorized on all tokens.

The refresh token is valid for 90 days. After the refresh token has expired the PSU need to be authenticated again as previously described.

The ID token (of type Open ID-Connect) is a representation of the identity (ssn, "personnummer") of the authenticated PSU. This enables you as a TPP to validate that the PSU using your services corresponds to the PSU authenticated by us.

The ID token is received in the same response as the access token but you must include the openid scope in your authorization request (the browser redirect request). Starting with

https://fsts.skandia.se/as/authorization.oauth2?response_type=code&scope=psd2.aisp%20psd2.pisp%20openid&...

4.2.3 Refresh token

Against the token endpoint the following structure should be used:

HTTP Method: POST

Content-Type: application/x-www-form-urlencoded

Body Parameters

grant_type: refresh_token

refresh_token: The refresh token received from the initial authorization code flow. (CHANGE HERE TO

MATCH CORRECT TERMS)

client_id: The client_id of your created App in the portal.

client_secret: The client_secret received when creating the App.

Example Refresh Token Request

HTTP Method: POST

Endpoint: https://fsts.skandia.se/as/token.oauth2 **Content-Type:** application/x-www-form-urlencoded



Body

grant_type=refresh_token &refresh_token=661e9996602e47f7b23039a441c91061 &client_id=0aa5377aaa107bed84aae087794e2536 &client_secret=bc60b63782054602d8c5c39cca1dfd44

4.2.4 AIS consent

You as a TPP are responsible of handling the consent that the customer gives you and act according to it. We do not.

After authentication by the PSU you have access to account information for 90 days without a renewed authentication. You will have access to the accounts present at the time of the SCA and any new payment accounts the PSU creates.

If the PSU is authenticated again within the 90 days, you will receive a new token valid for another 90 days. If you for some reason, for example due to some agreement with the PSU, do not want access for another 90 days, you simply throw away the new token and continue using the old one.

4.3 Identification of the PSU.

When the TPP receives the refresh Token, the TPP also receives an ID Token. The ID Token contains the personal ID, swedish personnummer, for the person who has given authorization.



5 General information about API invocation

5.1 Gateway

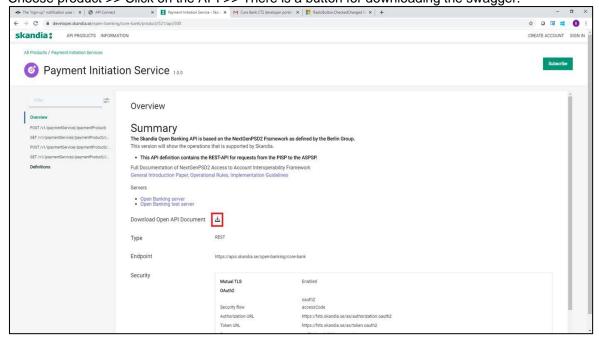
Invoking the PSD2 REST APIs requires 3 security measures, including:

- 1. Http header named "Client-Id" containing a client id of an app created in the portal. The app holds a valid subscription containing the specific API.
- 2. MTLS with the eIDAS QWAC certificate provided when creating the App
- 3. An Authorization header containing a bearer access token of type reference containing the scope demanded by the API definition

5.2 Headers for API invocation

Please view swagger files for specific API headers in the Portal.

To find the swagger file. Follow the link: https://developer.skandia.se/open-banking/core-bank/ Choose product >> Click on the API >> There is a button for downloading the swagger.



5.2.1 Error messages

Common 401 Unauthorized response messages and their implication.

- Invalid client id or secret: You are attempting to invoke the API using a Client-Id that is not valid for the specific API.
- Client certificates for mutual TLS in the API request doesn't match the registered certificate: The provided Client-Id is correct, but you are using a certificate that is not related to that Client-Id.
- Cannot find valid subscription for the incoming API request: The provided Client-Id is valid, but
 you are not authorized to invoke this API as that Client-Id (App) does not possess an approved
 subscription.
- Cannot pass the security checks that are required by the target API or operation, enable debug headers for more details: Could be one of the following three reasons.
 - Access token is not a valid reference token.
 - Access token has expired.
 - Access token does not contain the scope required by the API



6 AIS 2.0.0 - operations

6.1 Introduction

The Account Information Services API is used to get account information, such as transactions and balances, about customers payment accounts.

Pre-requisites:

- 1. Have registered a user account in the portal
- 2. Have an app setup in the portal with an eIDAS-certificate of QWAC-type telling us you are an AISP

Flow for first time access for a give customer:

- 1. The PSU agrees with you to use your services to retrieve account information from us
- 2. OAuth2/SCA customer is informed about giving information to the you
 - a. The OAuth token will contain the ID of the customer
- 3. AISP invokes the AIS-operation of choice and receives a response with the requested information

Please view the swagger file for more information.

6.2 Overview of available accounts and customers

The AIS expose payment accounts owned by private consumers over the age of 18.

Summary of available accounts:

- "Allt i Ett-konto". Transaction account, typically used for everyday transactions and bill payments
- "Sparkonto". Typically, a savings account. Only domestic transfers possible, no bill payments etc.
- No fixed rate accounts are available
- the consumer must own the account
 - We have no co-owned accounts

The AIS will allow a TPP to access all payments accounts for a given PSU. Only the account owner can give consent to an account. We do not offer shared ownership of accounts.

A customer AIS-consent will give a TPP access to the customer's payment accounts (present and future created) for 90 days.



6.3 Get Account List

The operation will return a list of all payment accounts for a given PSU. Only the accounts which is owned by the PSU will be listed.

We do not support the query param with Balance at the moment. Please fetch balances with the separate call.

GET/v2/accounts

6.3.1 Request description

Name	Туре	Information
X-Request-ID	string	In: header
		Required: true
		Format: uuid
		Description: ID of the request, unique to the call, as determined by
		the initiating party.
PSU-Accept	String	In: header
•		Required: recommended by Skandia
		Description: The forwarded IP Accept header fields consist of the
		corresponding HTTP request Accept header fields between PSU
		and TPP, if available
PSU-Accept-	String	In: header
Charset		Required: recommended by Skandia
		Description: he forwarded IP Accept header fields consist of the
		corresponding HTTP request Accept header fields between PSU
		and TPP, if available
PSU-Accept-	String	In: header
Encoding		Required: recommended by Skandia
J		Description: The forwarded IP Accept header fields consist of the
		corresponding HTTP request Accept header fields between PSU
		and TPP, if available
PSU-Accept-	String	In: header
Language		Required: recommended by Skandia
0 0		Description: The forwarded IP Accept header fields consist of the
		corresponding HTTP request Accept header fields between PSU
		and TPP, if available
PSU-Device-ID	String	In: header
		Required: recommended by Skandia
		Description: UUID for a device, which is used by the PSU
PSU-Geo-Location	String	In: header
		Required: recommended by Skandia
		Description: The forwarded Geo Location of the corresponding
		http request between PSU and TPP
PSU-Http-Method	String	In: header
-		Required: recommended by Skandia
		Description: HTTP method used at the PSU TPP interface, if
		available. Valid values are: * GET * POST * PUT * PATCH * DELETE
PSU-IP-Address	String	In: header
		Required: recommended by Skandia
		Description: The forwarded IP Address header field consists of the
		corresponding HTTP request IP Address field between PSU and



		TPP. It shall be contained if and only if this request was actively initiated by the PSU
PSU-IP-Port	String	In: header
		Required: recommended by Skandia
		Description: The forwarded IP Port header field consists of the
		corresponding HTTP request IP Port field between PSU and TPP, if
		available
PSU-Referer	String	In: header
		Required: recommended by Skandia
		Description: "Referer" header field sent by the PSU terminal when
		connecting to the TPP
PSU-TimeStamp	String	In: header
		Required: recommended by Skandia
		Description: Timestamp of the most relevant PSU's terminal
		request to the TTP
PSU-User-Agent	String	In: header
		Required: recommended by Skandia
		Description: The forwarded Agent header field of the HTTP request
		between PSU and TPP, if available

6.3.2 Response description

Name	Туре	Description	
AccountList	list	The list of accounts for the given customer	
Parameters of accoun	ntList		
accountsDetails			
resourceld	string	Id of an account (used to call other AIS operations)	
bban	string	Bban identifier (clearing + number)	
bic	string	BIC code of Skandiabanken: SKIASESS	
cashAccountType	string	Always "CACC"	
currency	string	The currency code of the account ISO 4217	
DisplayName	string	Currently not supported	
iban	string	Iban of an account	
name	string	Our product name of the account type	
		Example:	
		 "Allt i Ett-konto" (transaction account) 	
		 "Sparkonto" (savings account) 	
OwnerName	string	Currently not supported	
usage	string	Always "PRIV" (private personal account, natural person)	
_links		linked resources	
_links	_links		
self	string	link to get account details	
balances	string	link to get balances	
transactions	string	Currently not supported	

skandia:

}

```
6.3.3 Response example Body:
"accounts": [
  {
   "resourceld": "957054871102373",
   "bban": "91598570120",
   "bic": "SKIASESS",
   "cashAccountType": "CACC",
   "currency": "SEK",
   "displayName": "",
   "iban": "SE0791500000091598570120",
   "name": "Allt i Ett-konto",
   "ownerName": "",
   "usage": "PRIV",
   "_links": {
    "self": {
     "href": "/v2/accounts/957054871102373"
    },
    "balances": {
     "href": "/v2/accounts/957054871102373/balances"
    },
    "transactions": {
     "href": "/v2/accounts/957054871102373/transactions"
    }
  }
 }
]
```



6.4 Get Account Details

The operation will return detailed information for the account addressed by account-ld.

GET /v2/accounts/{account-ld}

6.4.1 Request description

Name	Туре	Information
Account-Id	String	In: path Required: true Description: This identification is denoting the addressed account. The account-Id is retrieved by using a "Get Account List" call, using information from ResourceId.
X-Request-ID	string	In: header Required: true Format: uuid Descriptio n: ID of the request, unique to the call, as determined by the initiating party.
PSU-Accept	String	In: header Required: recommended by Skandia Description: The forwarded IP Accept header fields consist of the corresponding HTTP request Accept header fields between PSU and TPP, if available
PSU-Accept- Charset	String	In: header Required: recommended by Skandia Description: he forwarded IP Accept header fields consist of the corresponding HTTP request Accept header fields between PSU and TPP, if available
PSU-Accept- Encoding	String	In: header Required: recommended by Skandia Description: The forwarded IP Accept header fields consist of the corresponding HTTP request Accept header fields between PSU and TPP, if available
PSU-Accept- Language	String	In: header Required: recommended by Skandia Description: The forwarded IP Accept header fields consist of the corresponding HTTP request Accept header fields between PSU and TPP, if available
PSU-Device-ID	String	In: header Required: recommended by Skandia Description: UUID for a device, which is used by the PSU
PSU-Geo-Location	String	In: header Required: recommended by Skandia Description: The forwarded Geo Location of the corresponding http request between PSU and TPP
PSU-Http-Method	String	In: header Required: recommended by Skandia Description: HTTP method used at the PSU TPP interface, if available. Valid values are: * GET * POST * PUT * PATCH * DELETE
PSU-IP-Address	String	In: header



		Required: recommended by Skandia Description: The forwarded IP Address header field consists of the corresponding HTTP request IP Address field between PSU and TPP. It shall be contained if and only if this request was actively initiated by the PSU
PSU-User-Agent	String	In: header Required: recommended by Skandia Description: The forwarded Agent header field of the HTTP request between PSU and TPP, if available
PSU-Referer	String	In: header Required: recommended by Skandia Description: "Referer" header field sent by the PSU terminal when connecting to the TPP
PSU-IP-Port	String	In: header Required: recommended by Skandia Description: The forwarded IP Port header field consists of the corresponding HTTP request IP Port field between PSU and TPP, if available
PSU-Referer	String	In: header Required: recommended by Skandia Description: "Referer" header field sent by the PSU terminal when connecting to the TPP
PSU-TimeStamp	String	In: header Required: recommended by Skandia Description: Timestamp of the most relevant PSU's terminal request to the TTP
PSU-User-Agent	String	In: header Required: recommended by Skandia Description: The forwarded Agent header field of the HTTP request between PSU and TPP, if available



6.4.2 Response description

Name	Type	Description
Parameters of accoun	tList	
resourceId	string	Id of an account (used to call other AIS operations)
bban	string	Bban identifier (clearing + number)
bic	string	BIC code of Skandiabanken: SKIASESS
cashAccountType	string	Always "CACC"
currency	string	The currency code of the account ISO 4217
DisplayName	string	Currently not supported
iban	string	Iban of an account
name	string	Our product name of the account type. Example:
		 "Allt i Ett-konto" (transaction account)
		 "Sparkonto" (savings account)
OwnerName	string	Currently not supported
usage	string	Always "PRIV" (private personal account, natural person)
_links		
self	string	Link to get account details
balances	string	link to get balances
transactions	string	Currently not supported

6.4.3 Response example Body:

```
"accounts": [
  "resourceId": "957054871102373",
  "bban": "91598570120",
  "bic": "SKIASESS",
  "cashAccountType": "CACC",
  "currency": "SEK",
  "displayName": "",
  "iban": "SE0791500000091598570120",
  "name": "Allt i Ett-konto",
  "ownerName": "",
  "usage": "PRIV",
  "_links": {
    "self": {
       "href": "/v2/accounts/957054871102373"
     },
     "balances": {
        "href": "/v2/accounts/957054871102373/balances"
     },
      "transactions": {
         "href": "/v2/accounts/957054871102373/transactions"
  }
 }
}
]
```



6.5 Get Balance List

The Operation will return the balances for the account addressed by account-Id.

GET /v2/accounts/{account-ld}/balances

6.5.1 Request description

Name	Туре	Information
Account-Id	String	In: path Required: true Description: This identification is denoting the addressed account. The account-id is retrieved by using a "Read Account List" call, using information from ResourceId.
X-Request-ID	string	In: header Required: true Format: uuid Description: ID of the request, unique to the call, as determined by the initiating party.
PSU-Accept	String	In: header Required: recommended by Skandia Description: The forwarded IP Accept header fields consist of the corresponding HTTP request Accept header fields between PSU and TPP, if available
PSU-Accept- Charset	String	In: header Required: recommended by Skandia Description: he forwarded IP Accept header fields consist of the corresponding HTTP request Accept header fields between PSU and TPP, if available
PSU-Accept- Encoding	String	In: header Required: recommended by Skandia Description: The forwarded IP Accept header fields consist of the corresponding HTTP request Accept header fields between PSU and TPP, if available
PSU-Accept- Language	String	In: header Required: recommended by Skandia Description: The forwarded IP Accept header fields consist of the corresponding HTTP request Accept header fields between PSU and TPP, if available
PSU-Device-ID	String	In: header Required: recommended by Skandia Description: UUID for a device, which is used by the PSU
PSU-Geo-Location	String	In: header Required: recommended by Skandia Description: The forwarded Geo Location of the corresponding http request between PSU and TPP
PSU-Http-Method	String	In: header Required: recommended by Skandia Description: HTTP method used at the PSU TPP interface, if available. Valid values are: * GET * POST * PUT * PATCH * DELETE
PSU-IP-Address	String	In: header Required: recommended by Skandia



		Description: The forwarded IP Address header field consists of the corresponding HTTP request IP Address field between PSU and TPP. It shall be contained if and only if this request was actively initiated by the PSU
PSU-IP-Port	String	In: header Required: recommended by Skandia Description: The forwarded IP Port header field consists of the corresponding HTTP request IP Port field between PSU and TPP, if available
PSU-Referer	String	In: header Required: recommended by Skandia Description: "Referer" header field sent by the PSU terminal when connecting to the TPP
PSU-TimeStamp	String	In: header Required: recommended by Skandia Description: Timestamp of the most relevant PSU's terminal request to the TTP
PSU-User-Agent	String	In: header Required: recommended by Skandia Description: The forwarded Agent header field of the HTTP request between PSU and TPP, if available

6.5.2 Response description

Name	Туре	Description
account		
bban	string	bban of an account
iban	String	Iban of an account
currency	String	the currency code of the account ISO 4217
balances		list of balances
balanceType "closingBooked"	List	booked transactions
balanceAmount		
amount		Balance amount of booked credit and debit transactions
		when the request was initiated
currency	String	The currency of the amount
balances		
balanceType"interimAvailable"	List	booked transactions
balanceAmount		
amount		Balance amount of booked credit and debit transactions
		when the request was initiated. Including reserved
		transactions.
currency	String	The currency of the amount
creditLimitIncluded	Boolean	Always "true". This does not say if an account has a credit or
		not. It only states that; if the account has a credit, it is
		included in the amount.
referenceDate	Date	Now

skandia:

] }

6.5.3 Response example Body: "account": { "bban": "91598570120", "iban": "SE0791500000091598570120", "currency": "SEK" "balances": ["balanceAmount": { "amount": "-1333.26", "currency": "SEK" "balanceType": "closingBooked" "creditLimitIncluded": true, "referenceDate": "2019-02-22T00:00:00+01:00" }, "balanceAmount": { "amount": "8566.74", "currency": "SEK" }, "balanceType": "InterimAvailable", "creditLimitIncluded": true, "referenceDate": "2019-02-22T00:00:00" }



6.6 Get transaction list of an account

The Operation will return the transactions for the account addressed by account-id. Transactions list reports depending on the parameter "booking-status" together with balances. For a given account, additional parameters are e.g. the attributes "date-from" and "date-to".

When calling to get a list of transactions you will receive a maximum of 50 transactions. If the chosen timespan has more than 50 transactions, a Next link ill be shown that returns the following 50 transactions, and so on. See response example 6.6.3.

GET /v2/accounts/{account-id}/transactions

6.6.1 Request description

Name	Туре	Information
booking-status	String	In: query Required: true Description: Permitted codes are * "booked", * "pending". To get both booked and pending transactions you will need to call the operation twice. We are investigating supporting "both"-option.
date-from	string (date-time)	In: query Required: false Description: Starting date (inclusive the date date-from) of the transaction list. For booked transactions, choose the date you wish to start collecting transactions from. For pending transactions, the relevant date is the current date, since there are no pending transactions on earlier dates.
date-to	string (date-time)	In: query Required: false Description: End date (inclusive the data date-to) of the transaction list, default is "now" if not given. For booked transaction you cannot choose a future date since there are no booked transactions after the current date. If there is no date-to and date-from, only the last 30 days of
entry-reference- from	string	In: query Required: false Description: This data attribute is indicating that the AISP is in favour to get all transactions after the transaction with identification entry-reference-from alternatively to the above defined period. Transaction list response that exeeds the maxiumum number of results will contain a next link that should be used to request the next batch of data. The pagination token found in the query parameter entry-reference-from will be unique for each pagination window. If this data element is contained the entries date-from and date-to are ignored.
account-id	String	In: path Required: true Description: This identification is denoting the addressed account. The account-id is retrieved by using a "Read Account List" call.
X-Request-ID	string	In: header Required: true



		Format: uuid
		Description: ID of the request, unique to the call, as determined by
	1	the initiating party.
PSU-Accept	String	In: header
		Required: recommended by Skandia
		Description: The forwarded IP Accept header fields consist of the
		corresponding HTTP request Accept header fields between PSU
		and TPP, if available
PSU-Accept-	String	In: header
Charset		Required: recommended by Skandia
		Description: he forwarded IP Accept header fields consist of the
		corresponding HTTP request Accept header fields between PSU
		and TPP, if available
PSU-Accept-	String	In: header
•	String	Required: recommended by Skandia
Encoding		
		Description: The forwarded IP Accept header fields consist of the
		corresponding HTTP request Accept header fields between PSU
		and TPP, if available
PSU-Accept-	String	In: header
Language		Required: recommended by Skandia
		Description: The forwarded IP Accept header fields consist of the
		corresponding HTTP request Accept header fields between PSU
		and TPP, if available
PSU-Device-ID	String	In: header
		Required: recommended by Skandia
		Description: UUID for a device, which is used by the PSU
PSU-Geo-Location	String	In: header
100 000 2000.0	3611118	Required: recommended by Skandia
		Description: The forwarded Geo Location of the corresponding
		http request between PSU and TPP
PSU-Http-Method	String	In: header
P30-Http-Method	String	
		Required: recommended by Skandia
		Description: HTTP method used at the PSU TPP interface, if
	<u> </u>	available. Valid values are: * GET * POST * PUT * PATCH * DELETE
PSU-IP-Address	String	In: header
		Required: recommended by Skandia
		Description: The forwarded IP Address header field consists of the
		corresponding HTTP request IP Address field between PSU and
		TPP. It shall be contained if and only if this request was actively
		initiated by the PSU
PSU-IP-Port	String	In: header
		Required: recommended by Skandia
		Description: The forwarded IP Port header field consists of the
		corresponding HTTP request IP Port field between PSU and TPP, if
		available
PSU-Referer	String	In: header
ר שט-תפופופו	String	
		Required: recommended by Skandia
		Description: "Referer" header field sent by the PSU terminal when
	1	connecting to the TPP
PSU-TimeStamp	String	In: header



	Required: recommended by Skandia Description: Timestamp of the most relevant PSU's terminal		
		request to the TTP	
PSU-User-Agent	String	In: header	
		Required: recommended by Skandia	
		Description: The forwarded Agent header field of the HTTP request	
		between PSU and TPP, if available	

6.6.2 Response description Information for each transaction will differ depending on payment type.

Name	Туре	Description
transactions	list	list of transactions for the given account
Account		
bban	String	Bban of the account
iban	string	Iban of the account
currency	string	Currency code of the account
Transactions		
booked	list	List of booked transactions (based on input parameter)
pending	list	List of pending transactions (based on input parameter)
Information	list	Standing order details
transactions-id	string	The Id of the payment initiation request
entryReference	string	A reference based on execution date and time
endToEndId	string	The Id of the payment initiation request
TransactionAmount		
amount	string	
currency	string	
remittanceInformation	string	Remittance information regarding the transaction
Unstructured		
AdditionalInformationStr	ructured	
startDate	String	The first applicable day of execution
frequency	String	monthly
endDate	String	The last applicable day of execution
executionRule	String	This data attribute defines the behaviour when recurring payment
		dates falls on a weekend or bank holiday.
Parameters of pending a	nd booke	d list
bookingDate	string	Date when entry was posted to the account
valueDate	string	Date when assets become available (credit)
Cross-border Payments		
creditorAgent	string	BIC code
debtorAgent	string	BIC code
debtorAgentProprietary	string	Bank code



6.6.3 Response example

```
Body:
 "account": {
  "bban": "91598570120",
"iban": "SE0791500000091598570120",
  "currency": "SEK"
 "transactions": {
  "booked": [
    "transactionId": "915088937100081@YGCB0169@2021-02-04@2021-02-04-19.27.40.805936",
    "entryReference": "2021-02-04-19.27.40.805936",
    "bookingDate": "2021-02-04T00:00:00+01:00",
    "valueDate": "2021-02-04T00:00:00+01:00",
    "transactionAmount": {
     "amount": "-200",
      "currency": "SEK"
      _links": {
      "transactionDetails": {
       "href": "/ais/v2/accounts/915088937100081/transactions/915088937100081@YGCB0169@2021-02-
04@2021-02-04-19.27.40.805936"
     }
     "remittanceInformationUnstructuredArray": [
      "Överfört"
   }
   links": {
   "account": {
    "href": "/ais/v2/accounts/915088937100081"
   },
    "href": "/ais/v2/accounts/915088937100081/transactions?booking-status=booked&entry-reference-
from=SICoJaCDV-qjwFhi98h 3Q.7VZEj6ysPjYTfV3p4ldo-
V3hVyjC1nbTU9gvhwbgflvsLENGjzvCdZRSBEedrwCwrKPegHalotbs-
jXEuf5DDOnT30UlxgGcwc8fRLNgzvlaeCGlzuFuFdg3xw5lmf1KWwxbmCw1ca4AnqTdM2vpsAke-q8-
wpAwlpdAPMRtSZRUJ512erm08tZrQqLdqQ-wBXIU4fmRrJOjrNC9DG-ocQTa9XQ17uWTECctyWUcBoU"
   }
  }
 }
```



6.7 Get Transaction details

GET /v2/accounts/{account-id}/transactions/{transaction-id}/

6.7.1 Request description

Name	Туре	Information
account-id	String	In: path
		Required: true
		Description: This identification is denoting the addressed account.
		The account-id is retrieved by using a "Read Account List" call.
transaction-id	String	In: path
		Required: true
		Description: This identification is given by the attribute
		transaction-id of the corresponding entry of a transaction list.
X-Request-ID	string	In: header
		Required: true
		Format: uuid
		Description: ID of the request, unique to the call, as determined by
		the initiating party.
PSU-Accept	String	In: header
		Required: recommended by Skandia
		Description: The forwarded IP Accept header fields consist of the
		corresponding HTTP request Accept header fields between PSU
		and TPP, if available
PSU-Accept-	String	In: header
Charset		Required: recommended by Skandia
		Description: he forwarded IP Accept header fields consist of the
		corresponding HTTP request Accept header fields between PSU
		and TPP, if available
PSU-Accept-	String	In: header
Encoding		Required: recommended by Skandia
		Description: The forwarded IP Accept header fields consist of the
		corresponding HTTP request Accept header fields between PSU
		and TPP, if available
PSU-Accept-	String	In: header
Language		Required: recommended by Skandia
		Description: The forwarded IP Accept header fields consist of the
		corresponding HTTP request Accept header fields between PSU
		and TPP, if available
PSU-Device-ID	String	In: header
		Required: recommended by Skandia
		Description: UUID for a device, which is used by the PSU
PSU-Geo-Location	String	In: header
		Required: recommended by Skandia
		Description: The forwarded Geo Location of the corresponding
		http request between PSU and TPP
PSU-Http-Method	String	In: header
		Required: recommended by Skandia



	_ _
	Description: HTTP method used at the PSU TPP interface, if
	available. Valid values are: * GET * POST * PUT * PATCH * DELETE
String	In: header
	Required: recommended by Skandia
	Description: The forwarded IP Address header field consists of the
	corresponding HTTP request IP Address field between PSU and
	TPP. It shall be contained if and only if this request was actively
	initiated by the PSU
String	In: header
	Required: recommended by Skandia
	Description: The forwarded IP Port header field consists of the
	corresponding HTTP request IP Port field between PSU and TPP, if
	available
String	In: header
	Required: recommended by Skandia
	Description: "Referer" header field sent by the PSU terminal when
	connecting to the TPP
String	In: header
	Required: recommended by Skandia
	Description: Timestamp of the most relevant PSU's terminal
	request to the TTP
String	In: header
	Required: recommended by Skandia
	Description: The forwarded Agent header field of the HTTP request
	between PSU and TPP, if available
	String String String



6.7.2 Response description Information for each transaction will differ depending on payment type.

Name	Туре	Description		
TransactionDetails				
transactionId	string	This identification is given by the attribute transaction-id of the		
		corresponding entry of a transaction list.		
entryReference	string	A reference based on execution date and time		
endToEndId	string	The Id of the payment initiation request		
Parameters of pending and	d booked	transaction		
bookingDate	string	Date when entry was posted to the account		
valueDate	string	Date when assets become available (credit)		
TransactionAmount				
amount	string			
currency	string			
remittanceInformation	string	Remittance information regarding the transaction		
Unstructured				
remittanceInformationStru	ıcturedAr	ray		
reference	string	Remittance information regarding the transaction		
AdditionainformationStuc	tured -> S	tandingOrderDetails		
startDate	String	The first applicable day of execution		
frequency	String	monthly		
endDate	String	The last applicable day of execution		
executionRule	String	This data attribute defines the behaviour when recurring payment		
		dates falls on a weekend or bank holiday.		
Cross-border Payments				
creditorAgent	string	BIC code		
debtorAgent	string	BIC code		
debtorAgentProprietary	string	Bank code		
interbankSettlementDate	string	Execution date		
regulatoryReportingCode	string	Payment tax code		
AmountDetails		instructedAmount and transactionAmount		
instructedAmount	string			
amount	string			
sourceCurrency	string			
targetCurrency	string			
exchangeRate	string			

skandia:

```
6.7.3 Response example – pending transfer
 "transactionId": "957054871102373",
 "entryReference": "2021-02-04-19.27.40.805936",
 "bookingDate": "2030-02-02T00:00:00+01:00",
 "endToEndId": "0EAD3F14-35FB-4634-87F7-C48F26DCE42",
 "transactionAmount": {
  "amount": "7.07",
  "currency": "SEK"
 "_links": {
  "transactionDetails": {
   "href": "/ais/v2/accounts/915088937100081/transactions/957054871102373"
 }
 },
 "remittanceInformationStructuredArray": [\\
   "reference": "To Account Text"
  }
 "remittanceInformationUnstructuredArray": [\\
  "En framtida överföring"
]
}
```



7 PIS 2.0.0 - operations

7.1 Introduction

The PIS API is available for you to initiate payments.

Pre-requisites:

- 1. Have registered a user account in the portal
- 2. Have an app setup in the portal with an eIDAS-certificate of QWAC-type telling us you are an PISP

Note: due to technical issues we are currently not able to expose operations for foreign payments.

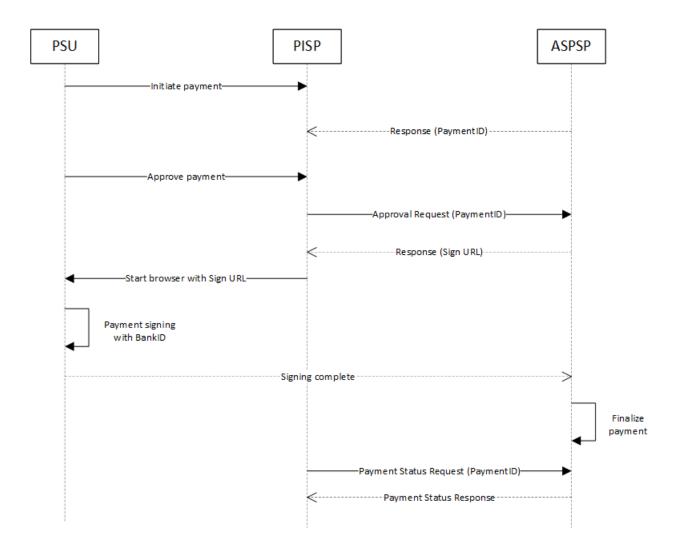
Please view the swagger file for more information.

7.1.1 Overview of possible payments to initiate

Payments can be initiated for the same customers and accounts that are available for AIS as previously described in this document.

7.1.2 Payment Initiation flow

Skandiabanken is using a two-step Payment flow. The first step is for the TPP to Initiate the payment. The TPP can then approve and confirm the payment directly or in a later stage.





7.2 Post Payment initiation request

The operation to initiate a payment is depending on the payment product in the path.

We support request media type: application/json.

POST /v2/{payment-service}/{payment-product}

7.2.1 Request description

payment-product String In: path Required: true Description: Supported values for Payment Pr credit-transfer' and 'giro-domestic-credit-tran payment-service String In: path Required: true Description: Supported values for Payment Se	
Description: Supported values for Payment Procredit-transfer' and 'giro-domestic-credit-transfer' payment-service String In: path Required: true	
credit-transfer' and 'giro-domestic-credit-transfer' and 'giro-dom	
payment-service String In: path Required: true	nsfer'
Required: true	
· ·	
Description: Supported values for Payment Se	
	ervice is 'payments' or
'periodic-payments'	
PSU-IP-Address String In: header	
Required: true	
Description: The forwarded IP Address heade	
corresponding HTTP request IP Address field b	
TPP. It shall be contained if and only if this red	quest was actively
initiated by the PSU	
X-Request-ID string In: header	
Required: true	
Format: uuid	
Description: ID of the request, unique to the o	call, as determined by
the initiating party.	
PSU-Accept String In: header	
Required: recommended by Skandia	
Description: The forwarded IP Accept header	fields consist of the
corresponding HTTP request Accept header fi	elds between PSU
and TPP, if available	
PSU-Accept- String In: header	
Charset Required: recommended by Skandia	
Description: The forwarded IP Accept header	fields consist of the
corresponding HTTP request Accept header fi	elds between PSU
and TPP, if available	
PSU-Accept- String In: header	
Encoding Required: recommended by Skandia	
Description: The forwarded IP Accept header	fields consist of the
corresponding HTTP request Accept header fi	elds between PSU
and TPP, if available	
PSU-Accept- String In: header	
Language Required: recommended by Skandia	
Description: The forwarded IP Accept header	fields consist of the
corresponding HTTP request Accept header fi	elds between PSU
and TPP, if available	
PSU-Device-ID String In: header	
Required: recommended by Skandia	



		Description: UUID for a device, which is used by the PSU
PSU-Geo-Location	String	In: header Required: recommended by Skandia Description: The forwarded Geo Location of the corresponding http request between PSU and TPP
PSU-Http-Method	String	In: header Required: recommended by Skandia Description: HTTP method used at the PSU TPP interface, if available. Valid values are: * GET * POST * PUT * PATCH * DELETE
PSU-IP-Port	String	In: header Required: recommended by Skandia Description: The forwarded IP Port header field consists of the corresponding HTTP request IP Port field between PSU and TPP, if available
PSU-Referer	String	In: header Required: recommended by Skandia Description: "Referer" header field sent by the PSU terminal when connecting to the TPP
PSU-TimeStamp	String	In: header Required: recommended by Skandia Description: Timestamp of the most relevant PSU's terminal request to the TTP
PSU-User-Agent	String	In: header Required: recommended by Skandia Description: The forwarded Agent header field of the HTTP request between PSU and TPP, if available
TPP-Nok-Redirect- URI	String	In: header Format: uri. Description: If this URI is contained, the TPP is asking to redirect the transaction flow to this address instead of the TPP-Redirect-URI in case of a negative result of the redirect SCA method.
TPP-Redirect-URI	String	In: header Format: uri. Description: URI of the TPP, where the transaction flow shall be redirected to after a Redirect. Remark for Future: This field might be changed to mandatory in the next version of the specification

7.2.2 Request example

POST https://apis.skandia.se/open-banking/core-bank/v2/payments/domestic-credit-transfer HTTP/1.1

Accept-Encoding: gzip,deflate

X-Request-ID: <Guid>
PSU-IP-Address: fake
Client-Id: <Your Client-Id>
Authorization: Bearer <Token>
Content-Type: application/json

Content-Length: 528 Host: apis.skandia.se Connection: Keep-Alive

User-Agent: Apache-HttpClient/4.5.2 (Java/1.8.0_181)



7.2.3 Body description single payment initiation – DomesticCreditTransfer

Please view swagger file for details regarding formats.

Name	Туре	Description
CreditorAccount		
Bban	String	Only supports Bban, not Iban. Clearing number 4-5 characters and account number 7-10 characters. When using Swedbank account, take away the fifth number in the clearingnr, the "9".
DebtorAccount		Iban or Bban can be used, not both.
Iban	String	
Bban	String	You cannot have "-"in the number.
EndToEndIdentification	String	The Id of the payment initiation request, maximum of 35 characters
InstructedAmount		
Amount	Number	Minimum 1 SEK. Max 6 integers and 2 decimals. Example: "123.50"
Currency	String	ISO 4217 code for the currency. Supported values: "SEK"
RemittanceInformationStr ucturedArray		
reference	String	Max 12 characters can be used.
referenceType		PDTX
requestedExecutionDate	String	Needs to be included. Can not be left blank.

7.2.4 Example Body- DomesticCreditTransfer

```
{
  "creditorAccount": {
    "bban": "91500053920"
},
  "debtorAccount": {
    "bban": "91500053904"
},
  "endToEndIdentification": ""<Your text(maxlength 35)>",
  "instructedAmount": {
    "amount": "10.5",
    "currency": "SEK"
},
  "remittanceInformationStructuredArray": [
    {
        "reference": ""<PSU text(maxlength 12)>"",
        "referenceType": "PDTX"
    }
],
  "requestedExecutionDate": "2021-02-15"
}
```



7.2.5 Body description single payment initiation – GiroDomesticCreditTransfer Please view swagger file for details regarding formats.

Name	Туре	Description
CreditorAccount		
accountReferenceOther		
identification	String	Account number Identification represented by a GIRO number,
		only used in the creditor part.
identificationType	String	PLUSGIRO or BANKGIRO
DebtorAccount		Iban or Bban can be used, not both.
Iban	String	
Bban	String	You cannot have "-"in the number.
EndToEndIdentification	String	The Id of the payment initiation request,
		maximum of 35 characters
InstructedAmount		
Amount	Number	Minimum 1 SEK. Max 6 integers and 2 decimals.
		Example: "123.50"
Currency	String	ISO 4217 code for the currency. Supported values: "SEK"
RemittanceInformationStruc	cturedArray	
reference	String	
referenceType		SCOR; Payment reference to Creditor in GIRO OCR.
RemittanceInformationUn	String	Text to merchant, max-length 140 characters. All characters
structuredArray		after 140 will be cut off.
requestedExecutionDate	String	Needs to be included. If left blank it will become a direct
		transfer.

7.2.6 Example Body- GiroDomesticCreditTransfer

```
"creditorAccount": {
    "accountReferenceOther": {
        "identification": "9019506",
        "identificationType": "PLUSGIRO"
    }
},
    "debtorAccount": {
        "bban": "91500053904"
},
    "endToEndIdentification": ""<Your text(maxlength 35)>"",
    "instructedAmount": {
        "amount": "10.5",
        "currency": "SEK"
},
    "remittanceInformationStructuredArray": [
        {
            "reference": "28924319206",
            "referenceType": "SCOR"
        }
],
    "requestedExecutionDate": "2021-02-15"
```



7.2.7 Body description Periodic Payments

Please view swagger file for details regarding formats.

Name	Type	Description
CreditorAccount		
Bban	String	Only supports Bban, not Iban. Clearing number 4-5 characters and account number 7-10 characters. When using Swedbank account, take away the fifth number in the clearingnr, the "9".
DebtorAccount		Iban or Bban can be used, not both.
Iban	String	
Bban	String	You cannot have "-"in the number.
EndToEndIdentification	String	The Id of the payment initiation request, maximum of 35 characters
Frequency	String	Only supported frequency is "Monthly"
InstructedAmount		
Amount	Number	Minimum 1 SEK. Max 6 integers and 2 decimals. Example: "123.50"
Currency	String	ISO 4217 code for the currency. Supported values: "SEK"
StartDate	String	Needs to be included. Cannot be left blank.

7.2.8 Example Body - Periodic Payments

```
{
  "creditorAccount": {
    "bban": "91500053920"
},
  "debtorAccount": {
    "bban": "91500053904"
},
  "endToEndIdentification": "<Your text(maxlength 35)>",
  "frequency": "Monthly",
  "instructedAmount": {
    "amount": "10.5",
    "currency": "SEK"
},
  "startDate": "2021-05-07"
}
```

7.2.9 Response description

Name	Туре	Description
TransactionStatus	String	Status of the transaction. Possible values [RCVD] or [RJCT]. Periodic Payments has a bug that gives response [ACCC] instead of [RCVD]. This will be fixed in a later release.
Paymentid	String	Id of the created transaction
_links		
startAuthorisation.href	String	The authorisation link
self.href	String	Link to get the transaction details
status.href	String	Link to get the status of the payment



7.2.10Example Response Body { "transactionStatus" : "RCVD", "paymentId" : "915012345678900", "_links" : { "startAuthorisation" : { "href" : "payments/domestic-credit-transfer/9150123456789012/authorisations" }, "self" : { "href" : "payments/domestic-credit-transfer/9150123456789012" }, "status" : { "href" : "payments/domestic-credit-transfer/9150123456789012/status" } }



7.3 Get Payment information

Returns the content of a payment initiation.

GET /v2/{payment-service}/{payment-product}/{payment-id}

7.3.1 Request description

Name	Type	Description
paymentId	String	In: path
		Required: true
		Description: The id of the created transaction
PaymentProduct	String	In: path
		Required: true
		Description: Supported values for Payment Product is Swedish
		'domestic-credit-transfer' or 'giro-domestic-credit-transfer'
PaymentService	String	In: path
		Required: true
		Description: Supported values for Payment Service is 'payments' or
		'periodic-payments'
X-Request-ID	string	In: header
		Required: true
		Format: uuid
		Description: ID of the request, unique to the call, as determined by
		the initiating party.
PSU-Accept	String	In: header
		Required: recommended by Skandia
		Description: The forwarded IP Accept header fields consist of the
		corresponding HTTP request Accept header fields between PSU
	1	and TPP, if available
PSU-Accept-	String	In: header
Charset		Required: recommended by Skandia
		Description: The forwarded IP Accept header fields consist of the
		corresponding HTTP request Accept header fields between PSU
DCII A I	Chita	and TPP, if available
PSU-Accept-	String	In: header
Encoding		Required: recommended by Skandia
		Description: The forwarded IP Accept header fields consist of the
		corresponding HTTP request Accept header fields between PSU and TPP, if available
PSU-Accept-	String	In: header
Language	Julia	Required: recommended by Skandia
Language		Description: The forwarded IP Accept header fields consist of the
		corresponding HTTP request Accept header fields between PSU
		and TPP, if available
PSU-Device-ID	String	In: header
130 Device 15	July	Required: recommended by Skandia
		Description: UUID for a device, which is used by the PSU
PSU-Geo-Location	String	In: header
2 2 2 2 2 2 2 3 3 1 1		Required: recommended by Skandia
		Description: The forwarded Geo Location of the corresponding
		http request between PSU and TPP



PSU-Http-Method	String	In: header
		Required: recommended by Skandia
		Description: HTTP method used at the PSU? TPP interface, if
		available. Valid values are: * GET * POST * PUT * PATCH * DELETE
PSU-IP-Address	String	In: header
		Required: recommended by Skandia
		Description: The forwarded IP Address header field consists of the
		corresponding HTTP request IP Address field between PSU and
		TPP. It shall be contained if and only if this request was actively
		initiated by the PSU
PSU-IP-Port	String	In: header
		Required: recommended by Skandia
		Description: The forwarded IP Port header field consists of the
		corresponding HTTP request IP Port field between PSU and TPP, if
		available
PSU-Referer	String	In: header
		Required: recommended by Skandia
		Description: "Referer" header field sent by the PSU terminal when
		connecting to the TPP
PSU-TimeStamp	String	In: header
		Required: recommended by Skandia
		Description: Timestamp of the most relevant PSU's terminal
		request to the TTP
PSU-User-Agent	String	In: header
		Required: recommended by Skandia
		Description: The forwarded Agent header field of the HTTP request
		between PSU and TPP, if available

7.3.2 Response description Information about a payment initiation.

Name	Туре	Description
EndToEndIdentification	String	The Id of the payment initiation request
DebtorAccount		
Bban	String	
CreditorAccount		
Bban	String	
InstructedAmount		
Amount	Number	
Currency	String	ISO 4217 code for the currency. Supported values: "SEK"
RemittanceInformation	String	Remittance information regarding the transaction
Unstructured		
remittanceInformation	String	Remittance information regarding the transaction
Structured		
startDate	String	The date when the amount is drawn from the debtor account

skandia:

```
7.3.3 Response example
{
  "creditorAccount": {
    "bban": "91500053904"
},
  "debtorAccount": {
    "bban": "91500053920"
},
  "remittanceInformationStructuredArray": [
    {
        "reference": ""<PSU text(maxlength 12)>"",
        "referenceType": "PDTX"
    }
],
  "endToEndIdentification": "<Your text(maxlength 35)>",
  "instructedAmount": {
        "amount": "10.5",
        "currency": "SEK"
},
        "transactionStatus": "RCVD"
```



7.4 Payment Cancellation Request

This method initiates the cancellation of a payment addressed by paymentld.

DELETE /v2/{payment-service}/{payment-product}/{payment-id}

7.4.1 Request description

Name	Туре	Description
paymentId	String	In: path
		Required: true
		Description: The id of the created transaction
PaymentProduct	String	In: path
		Required: true
		Description: Supported values for Payment Product is Swedish
		'domestic-credit-transfer' or 'giro-domestic-credit-transfer'
PaymentService	String	In: path
		Required: true
		Description: Supported values for Payment Service is 'payments' or
		'periodic-payments'
X-Request-ID	string	In: header
		Required: true
		Format: uuid
		Description: ID of the request, unique to the call, as determined by
		the initiating party.
PSU-Accept	String	In: header
		Required: recommended by Skandia
		Description: The forwarded IP Accept header fields consist of the
		corresponding HTTP request Accept header fields between PSU
		and TPP, if available
PSU-Accept-	String	In: header
Charset		Required: recommended by Skandia
		Description: The forwarded IP Accept header fields consist of the
		corresponding HTTP request Accept header fields between PSU
		and TPP, if available
PSU-Accept-	String	In: header
Encoding		Required: recommended by Skandia
		Description: The forwarded IP Accept header fields consist of the
		corresponding HTTP request Accept header fields between PSU
		and TPP, if available
PSU-Accept-	String	In: header
Language		Required: recommended by Skandia
		Description: The forwarded IP Accept header fields consist of the
		corresponding HTTP request Accept header fields between PSU
		and TPP, if available
PSU-Device-ID	String	In: header
		Required: recommended by Skandia
		Description: UUID for a device, which is used by the PSU
PSU-Geo-Location	String	In: header
		Required: recommended by Skandia
		Description: The forwarded Geo Location of the corresponding
		http request between PSU and TPP



if DELETE sts of the
DELETE
sts of the
sts of the
its of the
U and
ctively
of the
nd TPP, if
nal when
1
nal
-D
P request
edirect
edirect-
d.
<u>u.</u>
hall be
ld might
fication



7.4.2 Response description

Status information about a cancellation payment initiation.

Name	Туре	Description
TransactionsStatus	String	Status of the transaction. Possible values [ACTC]
_links		
scaRedirect.href	String	The SCA link
self.href	String	Link to get the transaction details
status.href	String	Link to get the status of the payment

7.4.3 Response example

```
Body:
{
    "transactionStatus": "ACTC",
    "_links": {
        "self": {
            "href": "/payments/domestic-credit-transfer/9150123456789012"
        },
        "status": {
            "href": "/payments/domestic-credit-transfer/9150123456789012/status"
        },
        "scaRedirect": {
            "href": "https://signservice.skandia.se/dac12345-b07e-47d3-adda-80b8dd12345c"
        }
    }
}
```



7.5 Get Payment status request

Check the transaction status of a payment.

GET /v2/{payment-service}/{payment-product}/{payment-id}/status

3.1.1 Request description

Name	Туре	Description
paymentId	String	In: path
		Required: true
		Description: The id of the created transaction
PaymentProduct	String	In: path
		Required: true
		Description: Supported values for Payment Product is Swedish
		'domestic-credit-transfer' or 'giro-domestic-credit-transfer'
PaymentService	String	In: path
		Required: true
		Description: Supported values for Payment Service is 'payments' or
		'periodic-payments'
X-Request-ID	string	In: header
		Required: true
		Format: uuid
		Description: ID of the request, unique to the call, as determined by
		the initiating party.
PSU-Accept	String	In: header
		Required: recommended by Skandia
		Description: The forwarded IP Accept header fields consist of the
		corresponding HTTP request Accept header fields between PSU
		and TPP, if available
PSU-Accept-	String	In: header
Charset		Required: recommended by Skandia
		Description: The forwarded IP Accept header fields consist of the
		corresponding HTTP request Accept header fields between PSU
		and TPP, if available
PSU-Accept-	String	In: header
Encoding		Required: recommended by Skandia
		Description: The forwarded IP Accept header fields consist of the
		corresponding HTTP request Accept header fields between PSU
DCII A I	CI .:	and TPP, if available
PSU-Accept-	String	In: header
Language		Required: recommended by Skandia
		Description: The forwarded IP Accept header fields consist of the
		corresponding HTTP request Accept header fields between PSU
DCII Dovice ID	Ctrin ~	and TPP, if available
PSU-Device-ID	String	In: header
		Required: recommended by Skandia
DCII Coo Location	C+ring	Description: UUID for a device, which is used by the PSU
PSU-Geo-Location	String	In: header Required: recommended by Skandia
		· ·
		Description: The forwarded Geo Location of the corresponding
		http request between PSU and TPP



PSU-Http-Method	String	In: header
		Required: recommended by Skandia
		Description: HTTP method used at the PSU TPP interface, if
		available. Valid values are: * GET * POST * PUT * PATCH * DELETE
PSU-IP-Address	String	In: header
		Required: recommended by Skandia
		Description: The forwarded IP Address header field consists of the
		corresponding HTTP request IP Address field between PSU and
		TPP. It shall be contained if and only if this request was actively
		initiated by the PSU
PSU-IP-Port	String	In: header
		Required: recommended by Skandia
		Description: The forwarded IP Port header field consists of the
		corresponding HTTP request IP Port field between PSU and TPP, if
		available
PSU-Referer	String	In: header
		Required: recommended by Skandia
		Description: "Referer" header field sent by the PSU terminal when
		connecting to the TPP
PSU-TimeStamp	String	In: header
		Required: recommended by Skandia
		Description: Timestamp of the most relevant PSU's terminal
		request to the TTP
PSU-User-Agent	String	In: header
		Required: recommended by Skandia
		Description: The forwarded Agent header field of the HTTP request
		between PSU and TPP, if available
PSU-IP-Address	String	In: header
		Required: recommended by Skandia
		Description: The forwarded IP Address header field consists of the
		corresponding HTTP request IP Address field between PSU and
		TPP. It shall be contained if and only if this request was actively
		initiated by the PSU

7.5.1 Response description

Status information about a payment initiation.

Name	Туре	Description
fundsAvailable	boolean	
TransactionsStatus	String	Status of the transaction. Possible values [RCVD, ACSP, ACSC, CANC, RJCT]

7.5.2 Response example

```
Body:
{
    "fundsAvailable": true,
    "transactionStatus": "RCVD"
}
```



7.6 Start the authorization process for a payment

POST /v2/{payment-service}/{payment-product}/{payment-id}/authorisations

3.1.1 Request description

Name	Туре	Description
paymentId	String	In: path
		Required: true
		Description: The id of the created transaction
PaymentProduct	String	In: path
		Required: true
		Description: Supported values for Payment Product is Swedish
		'domestic-credit-transfer' or 'giro-domestic-credit-transfer'
PaymentService	String	In: path
		Required: true
		Description: Supported values for Payment Service is 'payments' or
		'periodic-payments'
X-Request-ID	string	In: header
		Required: true
		Format: uuid
		Description: ID of the request, unique to the call, as determined by
		the initiating party.
PSU-Accept	String	In: header
		Required: recommended by Skandia
		Description: The forwarded IP Accept header fields consist of the
		corresponding HTTP request Accept header fields between PSU
		and TPP, if available
PSU-Accept-	String	In: header
Charset		Required: recommended by Skandia
		Description: The forwarded IP Accept header fields consist of the
		corresponding HTTP request Accept header fields between PSU
		and TPP, if available
PSU-Accept-	String	In: header
Encoding		Required: recommended by Skandia
		Description: The forwarded IP Accept header fields consist of the
		corresponding HTTP request Accept header fields between PSU
		and TPP, if available
PSU-Accept-	String	In: header
Language		Required: recommended by Skandia
		Description: The forwarded IP Accept header fields consist of the
		corresponding HTTP request Accept header fields between PSU
DCI D : : :	C	and TPP, if available
PSU-Device-ID	String	In: header
		Required: recommended by Skandia
DCI I Com I I I I	Curt	Description: UUID for a device, which is used by the PSU
PSU-Geo-Location	String	In: header
		Required: recommended by Skandia
		Description: The forwarded Geo Location of the corresponding
		http request between PSU and TPP



PSU-Http-Method	String	In: header
		Required: recommended by Skandia
		Description: HTTP method used at the PSU TPP interface, if
		available. Valid values are: * GET * POST * PUT * PATCH * DELETE
PSU-IP-Address	String	In: header
		Required: recommended by Skandia
		Description: The forwarded IP Address header field consists of the
		corresponding HTTP request IP Address field between PSU and
		TPP. It shall be contained if and only if this request was actively
		initiated by the PSU
PSU-IP-Port	String	In: header
		Required: recommended by Skandia
		Description: The forwarded IP Port header field consists of the
		corresponding HTTP request IP Port field between PSU and TPP, if
		available
PSU-Referer	String	In: header
		Required: recommended by Skandia
		Description: "Referer" header field sent by the PSU terminal when
		connecting to the TPP
PSU-TimeStamp	String	In: header
		Required: recommended by Skandia
		Description: Timestamp of the most relevant PSU's terminal
		request to the TTP
PSU-User-Agent	String	In: header
		Required: recommended by Skandia
		Description: The forwarded Agent header field of the HTTP request
		between PSU and TPP, if available
PSU-IP-Address	String	In: header
		Required: recommended by Skandia
		Description: The forwarded IP Address header field consists of the
		corresponding HTTP request IP Address field between PSU and
		TPP. It shall be contained if and only if this request was actively
		initiated by the PSU
TPP-Nok-Redirect-	String	In: header
URI		Format: uri.
		Description: If this URI is contained, the TPP is asking to redirect
		the transaction flow to this address instead of the TPP-Redirect-
		URI in case of a negative result of the redirect SCA method.
TPP-Redirect-URI	String	In: header
		Format: uri.
		Description: URI of the TPP, where the transaction flow shall be
		redirected to after a Redirect. Remark for Future: This field might
		be changed to mandatory in the next version of the specification



7.6.1 Response example

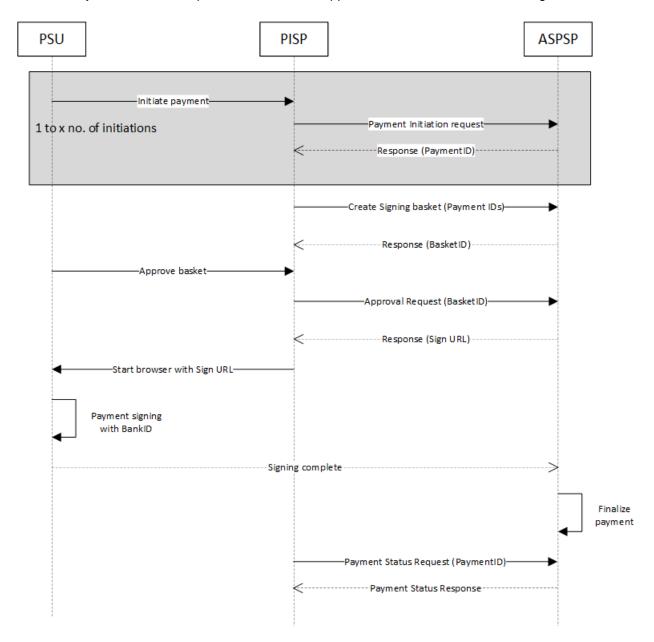
```
Body:
{
    "_links": {
        "scaRedirect": {
             "href": "https://signservice.skandia.se/dac97781-b07e-47d3-adda-80b8dd26489c"
        },
        "status": {
              "href": "/payments/domestic-credit-transfer/915095040705027/status"
        },
        "self": {
              "href": "/payments/domestic-credit-transfer/915095040705027"
        }
    },
    "paymentId": "915095040705027",
    "transactionStatus": "ACSP"
}
```



7.7 Create Signing Basket

7.7.1 Create Signing Basket flow

The first step is to create the individual payments. Supported Payments in the basket is 'domestic-credit-transfer' or 'giro-domestic-credit-transfer'. In creating the basket, you then use the different Payment-Id's from the Payment Initiation step. The TPP can then approve and confirm the Basket using the Basket-Id.



POST /v2/signing-baskets

7.7.2 Request description

Name	Туре	Description
X-Request-ID	string	In: header
		Required: true
		Format: uuid



		Description: ID of the request, unique to the call, as determined by the initiating party.
PSU-Accept	String	In: header Required: recommended by Skandia Description: The forwarded IP Accept header fields consist of the corresponding HTTP request Accept header fields between PSU and TPP, if available
PSU-Accept- Charset	String	In: header Required: recommended by Skandia Description: The forwarded IP Accept header fields consist of the corresponding HTTP request Accept header fields between PSU and TPP, if available
PSU-Accept- Encoding	String	In: header Required: recommended by Skandia Description: The forwarded IP Accept header fields consist of the corresponding HTTP request Accept header fields between PSU and TPP, if available
PSU-Accept- Language	String	In: header Required: recommended by Skandia Description: The forwarded IP Accept header fields consist of the corresponding HTTP request Accept header fields between PSU and TPP, if available
PSU-Device-ID	String	In: header Required: recommended by Skandia Description: UUID for a device, which is used by the PSU
PSU-Geo-Location	String	In: header Required: recommended by Skandia Description: The forwarded Geo Location of the corresponding http request between PSU and TPP
PSU-Http-Method	String	In: header Required: recommended by Skandia Description: HTTP method used at the PSU TPP interface, if available. Valid values are: * GET * POST * PUT * PATCH * DELETE
PSU-IP-Address	String	In: header Required: recommended by Skandia Description: The forwarded IP Address header field consists of the corresponding HTTP request IP Address field between PSU and TPP. It shall be contained if and only if this request was actively initiated by the PSU
PSU-IP-Port	String	In: header Required: recommended by Skandia Description: The forwarded IP Port header field consists of the corresponding HTTP request IP Port field between PSU and TPP, if available
PSU-Referer	String	In: header Required: recommended by Skandia Description: "Referer" header field sent by the PSU terminal when connecting to the TPP
PSU-TimeStamp	String	In: header Required: recommended by Skandia



		Description: Timestamp of the most relevant PSU's terminal request to the TTP
PSU-User-Agent	String	In: header Required: recommended by Skandia Description: The forwarded Agent header field of the HTTP request between PSU and TPP, if available
TPP-Nok-Redirect- URI	String	In: header Format: uri. Description: If this URI is contained, the TPP is asking to redirect the transaction flow to this address instead of the TPP-Redirect-URI in case of a negative result of the redirect SCA method.
TPP-Redirect-URI	String	In: header Format: uri. Description: URI of the TPP, where the transaction flow shall be redirected to after a Redirect. Remark for Future: This field might be changed to mandatory in the next version of the specification

7.7.3 Body description Signing Basket

Please view swagger file for details regarding formats.

Name	Туре	Description
PaymentsIds	String	

```
7.7.4 Request example
```

```
{
    "paymentIds": [
        "1234-wertiq-983",
        "1234-wertiq-984"
    ]
}
```



7.7.5 Response description

Name	Туре	Description
BasketID	String	The id of the created Basket
TransactionStatus	String	Status of the transactions.
PaymentId	String	The id of the included transactions

7.7.6 Response example

```
"basketId": "1234-basket-567",

"_links": {
    "startAuthorisation": {
        "href": "1234-basket-567/authorisations"
     },
    "status": {
        "href": "1234-basket-567/status"
     }
},

"payments": [
    {
        "transactionStatus": "RCVD",
        "paymentId": "1234-wertiq-983"
    },
    {
        "transactionStatus": "RCVD",
        "paymentId": "1234-wertiq-984"
    }
}
```



7.8 Get Basket Status

GET /v2/signing-baskets/{basket-id}/status

7.8.1 Request description

Name	Туре	Description
Basket-id	String	In: Path
		Required: true
		Description: ID of the created basket
X-Request-ID	string	In: header
		Required: true
		Format: uuid
		Description: ID of the request, unique to the call, as determined by
		the initiating party.
PSU-Accept	String	In: header
		Required: recommended by Skandia
		Description: The forwarded IP Accept header fields consist of the
		corresponding HTTP request Accept header fields between PSU
		and TPP, if available
PSU-Accept-	String	In: header
Charset		Required: recommended by Skandia
		Description: The forwarded IP Accept header fields consist of the
		corresponding HTTP request Accept header fields between PSU
		and TPP, if available
PSU-Accept-	String	In: header
Encoding		Required: recommended by Skandia
		Description: The forwarded IP Accept header fields consist of the
		corresponding HTTP request Accept header fields between PSU
		and TPP, if available
PSU-Accept-	String	In: header
Language		Required: recommended by Skandia
		Description: The forwarded IP Accept header fields consist of the
		corresponding HTTP request Accept header fields between PSU
DCII Davida ID	Cti	and TPP, if available
PSU-Device-ID	String	In: header Required: recommended by Skandia
		Description: UUID for a device, which is used by the PSU
PSU-Geo-Location	String	In: header
P30-Geo-Location	Julig	Required: recommended by Skandia
		Description: The forwarded Geo Location of the corresponding
		http request between PSU and TPP
PSU-Http-Method	String	In: header
r 30-i ittp-ivietilou	Julig	Required: recommended by Skandia
		Description: HTTP method used at the PSU TPP interface, if
		available. Valid values are: * GET * POST * PUT * PATCH * DELETE
PSU-IP-Address	String	In: header
130 II Addiess	Julia	Required: recommended by Skandia
		Description: The forwarded IP Address header field consists of the
		corresponding HTTP request IP Address field between PSU and



		TDD It shall be contained if and only if this request year entirely
		TPP. It shall be contained if and only if this request was actively
		initiated by the PSU
PSU-IP-Port	String	In: header
		Required: recommended by Skandia
		Description: The forwarded IP Port header field consists of the
		corresponding HTTP request IP Port field between PSU and TPP, if
		available
PSU-Referer	String	In: header
		Required: recommended by Skandia
		Description: "Referer" header field sent by the PSU terminal when
		connecting to the TPP
PSU-TimeStamp	String	In: header
		Required: recommended by Skandia
		Description: Timestamp of the most relevant PSU's terminal
		request to the TTP
PSU-User-Agent	String	In: header
		Required: recommended by Skandia
		Description: The forwarded Agent header field of the HTTP request
		between PSU and TPP, if available

7.8.2 Response description

Name	Туре	Description
BasketID	String	The id of the created Basket
TransactionStatus	String	Status of the transactions.
PaymentId	String	The id of the included transactions

7.8.3 Response example

```
"basketId": "1234-basket-567",

"_links": {
    "startAuthorisation": {
        "href": "1234-basket-567/authorisations"
    },
    "status": {
        "href": "1234-basket-567/status"
    }
},

"payments": [
    {
        "transactionStatus": "RCVD",
        "paymentId": "1234-wertiq-983"
    },
    {
        "transactionStatus": "RCVD",
        "paymentId": "1234-wertiq-984"
    }
}
```



7.9 Post authorisation for signing basket

POST/v2/signing-baskets/{basket-id}/authorisations

7.9.1 Request description

Name	Туре	Description
Basket-id	String	In: Path
		Required: true
		Description: ID of the created basket
X-Request-ID	string	In: header
		Required: true
		Format: uuid
		Description: ID of the request, unique to the call, as determined by
		the initiating party.
PSU-Accept	String	In: header
		Required: recommended by Skandia
		Description: The forwarded IP Accept header fields consist of the
		corresponding HTTP request Accept header fields between PSU
		and TPP, if available
PSU-Accept-	String	In: header
Charset		Required: recommended by Skandia
		Description: The forwarded IP Accept header fields consist of the
		corresponding HTTP request Accept header fields between PSU
		and TPP, if available
PSU-Accept-	String	In: header
Encoding		Required: recommended by Skandia
		Description: The forwarded IP Accept header fields consist of the
		corresponding HTTP request Accept header fields between PSU
		and TPP, if available
PSU-Accept-	String	In: header
Language		Required: recommended by Skandia
		Description: The forwarded IP Accept header fields consist of the
		corresponding HTTP request Accept header fields between PSU
BCI I B IB	6	and TPP, if available
PSU-Device-ID	String	In: header
		Required: recommended by Skandia
DCI I Con I and in	Christian	Description: UUID for a device, which is used by the PSU
PSU-Geo-Location	String	In: header
		Required: recommended by Skandia
		Description: The forwarded Geo Location of the corresponding
DCI I II++ Ma+had	Ctring	http request between PSU and TPP In: header
PSU-Http-Method	String	Required: recommended by Skandia
		Description: HTTP method used at the PSU TPP interface, if
		available. Valid values are: * GET * POST * PUT * PATCH * DELETE
PSU-IP-Address	String	In: header
r 50-ir-Addiess	Jung	Required: recommended by Skandia
		Description: The forwarded IP Address header field consists of the
		corresponding HTTP request IP Address field between PSU and



		TPP. It shall be contained if and only if this request was actively initiated by the PSU
PSU-IP-Port	String	In: header
		Required: recommended by Skandia
		Description: The forwarded IP Port header field consists of the
		corresponding HTTP request IP Port field between PSU and TPP, if available
PSU-Referer	String	In: header
		Required: recommended by Skandia
		Description: "Referer" header field sent by the PSU terminal when connecting to the TPP
PSU-TimeStamp	String	In: header
		Required: recommended by Skandia
		Description: Timestamp of the most relevant PSU's terminal
		request to the TTP
PSU-User-Agent	String	In: header
		Required: recommended by Skandia
		Description: The forwarded Agent header field of the HTTP request
		between PSU and TPP, if available
TPP-Nok-Redirect-	String	In: header
URI		Required: recommended by Skandia
		Format - uri.
		Description: If this URI is contained, the TPP is asking to redirect
		the transaction flow to this address instead of the TPP-Redirect-
		URI in case of a negative result of the redirect SCA method.
TPP-Redirect-URI	String	In: header
		Required: recommended by Skandia
		Format - uri.
		Description: URI of the TPP, where the transaction flow shall be
		redirected to after a Redirect. Remark for Future: This field might
		be changed to mandatory in the next version of the specification.



7.9.2 Response description

Name	Туре	Description
BasketID	String	The id of the created Basket
TransactionStatus	String	Status of the transactions.
PaymentId	String	The id of the included transactions

7.9.3 Response example

```
"basketId": "1234-basket-567",
"_links": {
    "scaRedirect": {
        "href": "https://signservice.skandia.se/1111111-1111-1111-1111-1111111"
    }
},
"payments": [
    {
        "transactionStatus": "ACSP",
        "paymentId": "1234-wertiq-983"
    },
    {
        "transactionStatus": "ACSP",
        "paymentId": "1234-wertiq-984"
    }
}
```



8 PIIS 1.0.0 - Operations.

8.1 Confirmation Of Funds

Checks availability of funds. Returns true or false indicating whether funds are available or not on the specified account in the request body. The instructed amount is checked against the account balance.

GET /v1/funds-confirmations

8.1.1 Request description

Name	Туре	Description
X-Request-ID	string	In: header
		Required: true
		Format: uuid
		Description: ID of the request, unique to the call, as determined by
		the initiating party.
PSU-Accept	String	In: header
		Required: recommended by Skandia
		Description: The forwarded IP Accept header fields consist of the
		corresponding HTTP request Accept header fields between PSU
		and TPP, if available
PSU-Accept-	String	In: header
Charset		Required: recommended by Skandia
		Description: The forwarded IP Accept header fields consist of the
		corresponding HTTP request Accept header fields between PSU
		and TPP, if available
PSU-Accept-	String	In: header
Encoding		Required: recommended by Skandia
		Description: The forwarded IP Accept header fields consist of the
		corresponding HTTP request Accept header fields between PSU
		and TPP, if available
PSU-Accept-	String	In: header
Language		Required: recommended by Skandia
		Description: The forwarded IP Accept header fields consist of the
		corresponding HTTP request Accept header fields between PSU
		and TPP, if available
PSU-Device-ID	String	In: header
		Required: recommended by Skandia
		Description: UUID for a device, which is used by the PSU
PSU-Geo-Location	String	In: header
		Required: recommended by Skandia
		Description: The forwarded Geo Location of the corresponding
		http request between PSU and TPP
PSU-Http-Method	String	In: header
		Required: recommended by Skandia
		Description: HTTP method used at the PSU TPP interface, if
	1	available. Valid values are: * GET * POST * PUT * PATCH * DELETE
PSU-IP-Address	String	In: header
		Required: recommended by Skandia



		Description: The forwarded IP Address header field consists of the corresponding HTTP request IP Address field between PSU and TPP. It shall be contained if and only if this request was actively initiated by the PSU
PSU-IP-Port	String	In: header Required: recommended by Skandia Description: The forwarded IP Port header field consists of the corresponding HTTP request IP Port field between PSU and TPP, if available
PSU-Referer	String	In: header Required: recommended by Skandia Description: "Referer" header field sent by the PSU terminal when connecting to the TPP
PSU-TimeStamp	String	In: header Required: recommended by Skandia Description: Timestamp of the most relevant PSU's terminal request to the TTP
PSU-User-Agent	String	In: header Required: recommended by Skandia Description: The forwarded Agent header field of the HTTP request between PSU and TPP, if available

8.1.2 Body description Confirmation Of FundsRequest body for the "Confirmation of Funds Service". Please view swagger file for details regarding formats.

Name	Туре	Description
CardNumber	String	Card Number of the card issued by the PIISP. Should be delivered
		if available.
Account		Iban or Bban can be used not both.
Iban	String	
Bban	String	
Currency	String	ISO 4217 code for the currency. Supported values: "SEK"
Payee	String	The merchant where the card is accepted as an information to
		the PSU
InstructedAmount		
Amount	Number	
Currency	String	ISO 4217 code for the currency. Supported values: "SEK"



8.1.3 Response example

```
Body:
{
    "cardNumber": "",
    "account": {
        "bban": "91598570120",
        "iban": "SE0791500000091598570120",
        "currency": "SEK"
    },
    "payee": "Sample Card Issuing Bank",
    "instructedAmount": {
        "amount": "1",
        "currency": "SEK"
    }
}
```

8.1.4 Response description

Body of the response for a successful payment initiation status request.

Name	Туре	Description
FundsAvailable	String	Equals "true" if sufficient funds are available at the time of the
		request, otherwise "false"

8.1.5 Response example

```
Body:
{
    " fundsAvailable ": "true"
}
```



9 Fallback Solution

Skandia allows TPPs to make use of the fallback solution (online bank) when the special interface does not meet all the requirements or if functions are temporarily out of order or have slow response times. You do not have to wait for information from us about incidents or deficiencies, you can use the backup solution when deficiencies occur. As a TPP, you are asked to report your use of the backup solution to us. Send an e-mail to openbanking@skandia.se. The backup solution consists of the bank's customer interface via so-called screen scraping or overlay.

The fallback solution will let you continue to provide services for account information and payment initiation to customers without any interruption. You can identify yourself in the fallback solution by the usage of signed headers, using the "Signing HTTP messages"-standard that is defined in "draft-cavage-http-signatures-10" by the HTTP Networking Group (https://tools.ietf.org/html/draft-cavage-http-signatures-10).

The solution requires you to provide an extra set of http headers to the first request towards login.skandia.se. The headers include:

- Tpp-Signature-Certificate, your eIDAS QSEAL certificate that is to be used for signing the
 message. The certificate should be Base64-encoded in DER format (PEM format without the
 encapsulations BEGIN CERTIFICATE and END CERTIFICATE).
- Signature, a signature of the request as described in "draft-cavage-http-signatures-10".
- keyld is always assumed to be the certificate provided in header Tpp-Signature-Certificate.
- o *algorithm* is used to specify the digital signature algorithm that was used when generating the signature. Allowed algorithms include SHA-256 and SHA-512.
- o headers should include at least '(request-target)', 'host' and 'date'.
- o signature contains the actual signature in base64 encoding.

Example:

GET

/?client_id=i_web_individual_short&redirect_uri=https%3A%2F%2Fsecure.skandia.se%2Foverview%2Fsigni n-Skandia&response type=... HTTP/1.1

Host: login.skandia.se

Date: Sat, 14 Sep 2019 00:00:00 GMT

Tpp-Signature-Certificate: MIIHoDCCBoigAwIBAgIKBIlyT7rSIPwDBDANBgkghkiG9w0BAQ....

Signature: keyld="tpp-signature-certificate",algorithm="rsa-sha256",headers="(request-target) host date", signature="Base64(RSA-SHA256(**signing_string**))"

where **signing_string** is (\n is the ASCII-value for newline):

(request-target): get

/?client_id=i_web_individual_short&redirect_uri=https%3A%2F%2Fsecure.skandia.se%2Foverview%2Fsigni n-Skandia&response_type=...\n

host: login.skandia.se\n

date: Sat, 14 Sep 2019 00:00:00 GMT

If you have questions about this don't hesitate to contact us at openbanking@skandia.se.

10 Document revision history

Version	Description
1.16	Information regarding Pagination and corrections regarding Get Transactions List.
1.15	Improved response examples. Description of "Get transaction list of an account"
1.14	Adding information regarding Signing Basket and Periodic payments in PIS v2.
1.12	Adding chapter regarding PIS v2 and some information regarding handling of consent,
	remove chapter regarding AIS v1 and PIS v1.
1.11	Adding chapter regarding Get Transaction List and Get Transaction Details in AIS v2.
1.10	Adding chapter about AIS v2 and information regarding scope



1.09	Adding chapter about Confirmation Of Funds
1.08	Information about fallback solution and test environment.
1.07	Adding Payment cancellation and information about refresh token
1.06	Spelling mistakes
1.05	Miscellaneous clarifications to PIS.
1.04	Updated to include PIS - domestic transfers with same date. AIS updated.
1.03	Clarifications and examples. Mainly regarding OAuth2 flows.
1.02	Updates for production portal registration and APIs
1.01	Updates for testing with mocked data
1.00	Initial version