

### CREDIT OPINION

24 March 2020

# **Update**



Rate this Research

#### RATINGS

#### SkandiaBanken AB

Domicile	Sweden
Long Term CRR	Aa3
Туре	LT Counterparty Risk Rating - Fgn Curr
Outlook	Not Assigned
Long Term Debt	Not Assigned
Long Term Deposit	A2
Туре	LT Bank Deposits - Fgn Curr
Outlook	Stable

Please see the <u>ratings section</u> at the end of this report for more information. The ratings and outlook shown reflect information as of the publication date.

#### Contacts

Niclas Boheman +46.8.5179.6561 AVP-Analyst

niclas.boheman@moodys.com

Emma Jonasson +46.8.5179.1283

Associate Analyst

emma.jonasson@moodys.com

Simon James Robin +44 207 772 5347

Ainsworth

Associate Managing Director simon.ainsworth@moodys.com

Sean Marion +44.20.7772.1056

MD-Financial Institutions sean.marion@moodys.com

# SkandiaBanken AB

Update to credit analysis

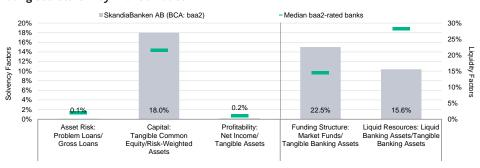
## Summary

We assign <u>SkandiaBanken AB</u> (SkandiaBanken) A2/Prime-1 long-term and short-term deposit ratings with a stable outlook, a baa2 Baseline Credit Assessment (BCA) and an a3 Adjusted BCA. We also assign long-term and short-term Counterparty Risk (CR) Assessments of Aa3(cr)/Prime-1(cr) to the bank.

SkandiaBanken's baa2 BCA reflects the bank's solid asset quality, strong capital position and robust funding structure focused on retail deposits. These strengths are balanced against the bank's historically above-market growth rate in mortgage lending, as well as the bank's low efficiency and weak profitability. The Adjusted BCA of a3 reflects our very high assumption of affiliate support from the bank's parent, <a href="Skandia Insurance Company Ltd.">Skandia Insurance Company Ltd.</a> with an insurance financial strength rating of A2 stable.<sup>1</sup>

SkandiaBanken's A2 long-term deposit rating also includes a one-notch uplift resulting from our Advanced Loss Given Failure (LGF) analysis, reflecting our view that the bank's junior depositors face a low unexpected loss given failure.

Exhibit 1
Rating Scorecard- Key financial ratios



These represent our <u>Bank Methodology</u> scorecard ratios, whereby asset risk and profitability reflect the weaker of either the latest reported or the average of last three year-end and latest reported ratios. Capital is the latest reported figure. Funding structure and liquid resources ratios reflect the latest year-end figures

Source: Moody's Financial Metrics

# **Credit strengths**

- » Strong asset quality
- » Strong capitalisation
- » A retail-based funding profile and adequate liquidity, given its wholesale funding needs
- » Growing importance in the wider Skandia group

## Credit challenges

- » Historically high lending growth
- » Lower-than-peer efficiency and weak profitability

### **Outlook**

SkandiaBanken's long-term deposit ratings carry a stable outlook, with the bank's strong asset quality and capital, retail-based funding profile and adequate liquidity buffers balancing the risks arising from its high lending growth and weak profitability and efficiency.

# Factors that could lead to an upgrade

- » SkandiaBanken's BCA could be upgraded following a significant improvement in its efficiency and profitability ratios, or if it maintains more prudent underwriting standards over time, targeting more affluent and less leveraged customers. An upgrade of the bank's BCA would not automatically result in an upgrade of its deposit ratings if the support assumptions remain the same, with the Adjusted BCA remaining at a3.
- » Maintaining its higher volumes of senior unsecured debt over time and issuance of junior senior debt, leading to increased predictability of the size of the buffer of loss-absorbing liabilities, could lead to an upgrade of the long-term deposit ratings.

# Factors that could lead to a downgrade

- » A significant deterioration in the fundamentals of the bank, including capitalisation and asset risk, could lead to a downgrade of the BCA, and most likely of the Adjusted BCA. A change in our assessment of the probability of parental support could also lead to a lower Adjusted BCA.
- » The long-term deposit ratings could also be downgraded if SkandiaBanken's changing liability structure results in a significant structural increase in risk for this instrument. Increased risk could be exhibited by a significantly lower proportion of senior unsecured debt funding in the bank's liability structure or by an importantly lower-than-expected volume of junior deposits.

This publication does not announce a credit rating action. For any credit ratings referenced in this publication, please see the ratings tab on the issuer/entity page on www.moodys.com for the most updated credit rating action information and rating history.

## **Key indicators**

Exhibit 2
SkandiaBanken AB (Consolidated Financials) [1]

	09-19 <sup>2</sup>	12-18 <sup>2</sup>	12-17 <sup>2</sup>	12-16 <sup>2</sup>	12-15 <sup>2</sup>	CAGR/Avg. <sup>3</sup>
Total Assets (SEK Million)	79,699.0	72,044.0	69,407.0	65,214.0	58,735.0	8.5 <sup>4</sup>
Total Assets (USD Million)	8,106.0	8,126.0	8,477.2	7,178.5	6,966.9	4.14
Tangible Common Equity (SEK Million)	3,724.0	3,622.0	3,621.0	3,484.0	3,921.0	(1.4)4
Tangible Common Equity (USD Million)	378.8	408.5	442.3	383.5	465.1	(5.3)4
Problem Loans / Gross Loans (%)	0.1	0.1	0.0	0.0	0.1	0.1 <sup>5</sup>
Tangible Common Equity / Risk Weighted Assets (%)	18.0	19.4	15.4	15.2	19.6	17.5 <sup>6</sup>
Problem Loans / (Tangible Common Equity + Loan Loss Reserve) (%)	1.1	1.5	0.4	0.7	0.8	0.9 <sup>5</sup>
Net Interest Margin (%)	1.0	1.1	1.2	1.1	1.2	1.1 <sup>5</sup>
PPI / Average RWA (%)	0.8	0.4	0.8	0.5	-0.1	0.5 <sup>6</sup>
Net Income / Tangible Assets (%)	0.1	0.1	0.2	0.2	-0.2	0.1 <sup>5</sup>
Cost / Income Ratio (%)	83.2	94.4	81.2	88.0	103.0	89.9 <sup>5</sup>
Market Funds / Tangible Banking Assets (%)	25.1	22.5	22.4	20.6	19.3	22.0 <sup>5</sup>
Liquid Banking Assets / Tangible Banking Assets (%)	14.2	15.6	13.8	12.4	11.4	13.5 <sup>5</sup>
Gross Loans / Due to Customers (%)	166.2	147.8	152.6	149.3	129.8	149.1 <sup>5</sup>

[1] All figures and ratios are adjusted using Moody's standard adjustments. [2] Basel III - fully-loaded or transitional phase-in; IFRS. [3] May include rounding differences due to scale of reported amounts. [4] Compound Annual Growth Rate (%) based on time period presented for the latest accounting regime. [5] Simple average of periods presented for the latest accounting regime. [6] Simple average of Basel III periods presented.

Sources: Moody's Investors Service and company filings

#### **Profile**

SkandiaBanken AB (SkandiaBanken) is a Stockholm-based bank that provides retail banking products and services, as well as mutual funds, equity trading and discretionary asset management services, in Sweden. While the bank does not have any branches, it does sell banking products through the branch network of the wider Skandia group. As of September 2019, SkandiaBanken reported a consolidated asset base of SEK79.7 billion (€7.4 billion).

For further information on the bank's profile, please see <u>SkandiaBanken AB</u>: <u>Key Facts and Statistics - 9M September 2018</u>, published on 13 November 2018.

#### **Detailed credit considerations**

The global spread of the coronavirus is resulting in simultaneous supply and demand shocks. We expect these shocks to materially slow economic activity, particularly in the first half of this year. The full extent of the economic costs will be unclear for some time. Fear of contagion will dampen consumer and business activity. The longer it takes for households and businesses to resume normal activity, the greater the economic impact while fiscal and monetary policy measures will likely help limit the damage. Policy announcements from fiscal authorities, central banks and international organizations so far suggest that policy response is likely to be strong in affected. The coronavirus outbreak will have a direct negative impact on the asset quality and profitability of banks, in some cases in a pronounced manner, for example for undiversified banks with material exposure to high-risk sectors and small and medium-sized enterprises. We also view risks to be elevated for business models reliant on spread income, equity indices and sustained low rates. While Skandiabanken's loan portfolio consists of Swedish mortgages, which we consider low risk, a deterioration in asset quality due to higher unemployment and reduced activity in the housing market is likely.

#### A limited standalone franchise, with growing importance in the wider Skandia group

SkandiaBanken is the banking arm of Skandia Insurance Company Ltd., which is owned by Livförsäkringsbolaget Skandia, ömsesidigt, a leading Swedish life insurer. The bank reported assets of SEK79.7 billion as of September 2019 and a share of around 2% of the Swedish mortgage market as of year-end 2018.

SkandiaBanken focuses on mortgage lending and aims to grow its fees and commissions through higher volumes of customer transactions, both savings and payments. The bank sells its products on the internet, by phone and through the branch network of the wider Skandia insurance group (54 branches). We consider it a monoline with a business model focused on mortgages, with

earnings highly dependent on retail interest income, which represented around 80% of its operating income in the first nine months of 2019. This structural dependence results in a one-notch qualitative downward adjustment to the bank's BCA in respect of Business Diversification, an adjustment shared with most of the Swedish mortgage lenders.

In 2018, the bank started targeting Skandia group customers by offering large rebates for occupational insurance clients with low loan-to-values (LTVs). This strategy has gathered increasing interest and during first nine months of 2019, SkandiaBanken's lending increased by 12.5%. If the bank succeeds in reaching its current target of SEK80 billion in mortgages, a 21% growth from the end of June 2019, it will be better placed to improve its efficiency without materially altering its risk profile.

In October 2015, SkandiaBanken spun off its Norwegian business, which had accounted for 54% of total lending as of 30 September 2015.

#### Strong asset quality with low LTV, but coronavirus increases risks

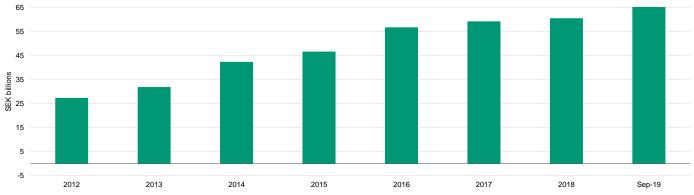
Our a1 Asset Risk score reflects SkandiaBanken's very low problem loan ratio — in line with that of its Swedish mortgage lenders — balanced against its significant lending growth over the last few years, a result of the strategic plan to increase the bank's market share and size (see Exhibit 3). As mentioned earlier, there are currently heightened risks facing banks due to the supply and demand shocks to the economy, which can result in higher unemployment and falling house prices.

Lending growth picked up in the first nine months of 2019 after a sluggish 2018, with gross loans increasing to SEK68.1 billion as of September 2019 from SEK58.4 billion a year earlier. SkandiaBanken aims to sustain its mortgage lending growth by offering its customers a transparent pricing model and rates that are among the lowest in the market. By increased cross-selling to Skandia group clients with low LTVs, the bank is able to grow while maintaining prudent asset risk metrics.

Exhibit 3

Outstanding loans to the public in the Swedish business

SkandiaBanken's lending growth slowed down in 2018 but picked up in the first nine months of 2019



Source: Company reports

SkandiaBanken's problem loan ratio as of September 2019 was 0.06%, which is very low compared with peers — domestic as well as elsewhere in Europe. The portfolio is dominated by mortgages, SEK 67.5 billion out of its SEK68.1 billion loan book as of September 2019. Furthermore, the band has very limited exposures of unsecured lending, strictly enforcing a cap on lending at a LTV ratio of 85%.

The bank's home mortgage portfolio LTV ratio (exposure weighted) was low at around 50% as of year-end 2017 and 2018. The bank implemented stricter underwriting standards by introducing caps on the debt-to-income ratio in 2016 and higher stressed interest rates in its loan approval process in 2017, at 5% above the five-year offered mortgage rate. The bank's current underwriting standards are aligned with those of its peers.

#### Although highly capitalised, the bank's leverage is increasing

As of March 2018, SkandiaBanken received approval from the Swedish Financial Supervisory Authority (SFSA) to apply the internal ratings-based approach for calculating regulatory capital for exposures with collateral in real estate. This has resulted in a lower regulatory capital requirement and improved capital ratios. The bank's capitalisation compares favourably with that of its peers, but

capital ratios have fallen because of balance-sheet growth and the <u>SFSA's proposal to move the risk weight floor on mortgages to Pillar I from Pillar II</u>. As of September 2019, the bank reported a Common Equity Tier 1 capital ratio of 17.5%, compared with 19.2% as of year-end 2018, which also includes the risk weight floor in Pillar I.

The Tier 1 leverage ratio was 4.7% as of September 2019, which is at par with the average for Swedish peers of 4.6% as of the end of June 2019. SkandiaBanken's tangible common equity/total tangible assets was 4.7% as of September 2019, down from 5.03% as of year-end 2018.

We view SkandiaBanken's capitalisation as very strong, given its business model focused on low-risk lending and the support from its parent, which partly offsets the weak internal capital generation through capital injections. The parent has a history of supporting SkandiaBanken through direct capital injections, with SEK1.7 billion in 2015 and SEK981 million in 2014. Our all assigned Capital score reflects the bank's very strong capitalisation while acknowledging its increasing leverage.

#### **MREL**

On 31 December 2019, SkandiaBanken took a SEK 500 million subordinated loan from its ultimate owner, Skandia Liv. This loan is eligible for bail in and can therefore be counted toward fulfilling the bank's Minimum Requirements for own funds and Eligible Liabilities (MREL), which is 4.95% of its total liabilities and own funds from 1 January 2020. The bank intends on issuing senior non-preferred debt to fulfill its requirements ahead of the deadline on 1 January 2022. However, BRRD 2, which is currently being implemented, will likely alter the MREL requirements in Sweden. The new requirements, which we expect will be communicated during 2020, may lower the volumes of senior non-preferred debt that the bank needs to issue.

#### Lower-than-peer efficiency and weak profitability

The b3 Profitability score reflects SkandiaBanken's weaker-than-peer recurring profitability, with net income/tangible assets of 0.15% for first nine months of 2019 — a consequence of its relatively low-risk products, aggressive pricing strategy and low efficiency. We expect weak profitability to persist over the outlook period but recognize a gradually improving trend in efficiency. While the strategy to grow volumes by focusing on low-margin mortgages to Skandia group customers will not necessarily help their net interest margins, the higher lending volumes will help the bank's cost efficiency by diluting the impact of the fixed costs.

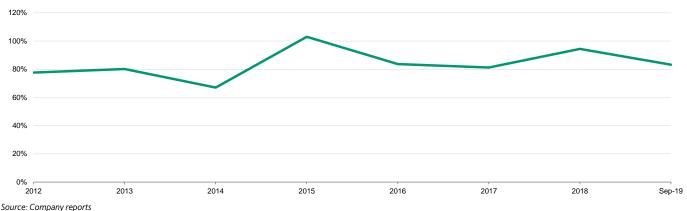
SkandiaBanken reported an improvement in operating profit of SEK 140 during 2019 compared to SEK 87 million in 2018. This was driven by lower operating expenses, SEK792 million, compared with SEK858 million during 2018 while income levels were roughly flat. The higher volumes in lending were offset by lower interest rate margins and slightly lower fees.

Although costs were reduced in 2019, the bank continues to demonstrate weak efficiency, well below that of its Swedish peers, which report an average cost-to-income ratio near or below 50%. The bank's cost-to-income ratio decreased in the first nine months of 2019 to 83% from around 86% during the same period in 2018 (see Exhibit 4).

In the coming years, SkandiaBanken plans increase efficiency and targets a cost-to-income ratio of 60%. Because of its limited size, we expect IT costs, regulatory and compliance costs, as well as general administration costs to be difficult to reduce considerably, and therefore, improvements in the bank's efficiency ratio over the outlook period stems primarily from increased revenue because of growth in lending.

Exhibit 4

Cost-to-income ratio for SkandiaBanken's Swedish operations
SkandiaBanken faces challenges in improving efficiency



### A retail-based funding profile and adequate liquidity, given its wholesale funding needs

Our a3 Funding Structure score captures SkandiaBanken's high proportion of retail deposits, as well as our expectation of an increasing reliance on wholesale funding to support balance-sheet growth.

The bank's reported retail deposits were SEK41 billion as of September 2019, or 51% of the total balance sheet. Most of these retail deposits are internet based because the bank does not have its own branch network and, in our view, they are more price and confidence sensitive compared with deposits sourced through branches. SkandiaBanken's loan-to-deposit ratio was 166% as of September 2019, compared with 147% as of year-end 2018. The SEK27.0 billion gap between customer loans and deposits as of September 2019 is funded mainly with the issuance of debt securities: SEK27.2 billion covered bonds, SEK6.2 billion senior unsecured funding and SEK0.9 billion subordinated debt. SkandiaBanken made senior unsecured debt issuances in September 2019, amounting to SEK800 million in total.

We expect the bank to continue to increase its reliance on wholesale funding to support its balance-sheet growth. This is, however, mitigated by the fact that most of the issuance will be in SEK-denominated covered bonds, which benefit from a large domestic investor base who seek to hold high quality liquid SEK denominated securities. We reflect this feature by treating covered bonds denominated in local currency as retail funding, an adjustment shared with most other Swedish banks.

SkandiaBanken's liquidity is adequate, given its wholesale funding needs, as captured by our baa2 assigned Liquid Resources score.

The bank's liquid resources/tangible banking assets was 14.2% as of September 2019, and its reported liquidity reserves were SEK11 billion as of the same date. The portfolio consists mainly of cash and balances with central banks, and highly rated government securities and secured and unsecured debt issued by financial institutions, mostly in the Nordics. SkandiaBanken reported a liquidity coverage ratio of 225% as of September 2019, up from 188% as of year-end 2018.

### **Environmental, social and governance considerations**

In line with our general view for the banking sector, SkandiaBanken has a low exposure to Environmental risks. See our <u>environmental</u> and <u>social</u> risks heatmaps for further information.

The most relevant social risks for banks arise from the way they interact with their customers. Social risks are particularly high in the area of data security and customer privacy, which is partly mitigated by sizeable technology investments and banks' long track record of handling sensitive client data. Fines and reputational damage because of product mis-selling or other types of misconduct are a further social risk. Societal trends are also relevant in a number of areas, such as shifting customer preferences towards digital banking services increasing information technology cost, aging population concerns in several countries impacting demand for financial services or socially driven policy agendas that may translate into regulation that affects banks' revenue base. Overall, we consider banks to face moderate social risks.

Governance is highly relevant for SkandiaBanken, as it is to all participants in the banking industry. Corporate governance weaknesses can lead to a deterioration in a company's credit quality, while governance strengths can benefit its credit profile. Governance risks are largely internal rather than externally driven. For SkandiaBanken, risks related to governance are considered low and we do not apply any corporate behaviour adjustment to the bank.

### Support and structural considerations

### Affiliate support

The a3 Adjusted BCA incorporates our assessment of a very high probability of support from the bank's parent Skandia Insurance Company Ltd. in the event of need.

### Loss Given Failure (LGF) analysis

We apply our Advanced LGF analysis to SkandiaBanken as the bank is subject to the European Union Bank Recovery and Resolution Directive, which we consider an operational resolution regime. For this analysis, we assume that equity and losses stand at 3% and 8%, respectively, of tangible banking assets in a failure scenario. We also assume a 25% runoff in junior wholesale deposits and a 5% runoff in preferred deposits. Moreover, we assign a 25% probability to junior deposits being preferred to senior unsecured debt. These are in line with our standard assumptions. Given the bank's focus on retail deposits, we assume the bank's junior deposits account for 10% of total deposits, in line with other retail mortgage banks.

The considerable buffer of outstanding senior unsecured debt and junior deposits provides a loss-absorption buffer in case of failure, and our forward looking LGF analysis indicates a one-notch uplift in the bank's deposit rating above the a3 Adjusted BCA.

### **Government support considerations**

Because of the relatively small size of its retail operations, we assume a low probability of government support for SkandiaBanken's long-term deposit ratings.

### Counterparty Risk (CR) Assessment

The CR Assessment is an opinion of the counterparty risk related to a bank's covered bonds, contractual performance obligations (servicing), derivatives (for example, swaps), letters of credit, and liquidity facilities. The CR Assessment is distinct from debt and deposit ratings in that they consider only the risk of default rather than both the likelihood of default and the expected financial loss suffered in the event of default.

### SkandiaBanken's CR Assessment is positioned at Aa3(cr)/P-1(cr)

SkandiaBanken's CR Assessment is positioned at Aa3(cr)/P-1(cr), based on the buffer against default provided by junior deposits, senior unsecured and subordinated debt, and does not benefit from any government support, in line with the deposit and senior unsecured debt ratings.

### **Counterparty Risk Ratings (CRRs)**

CRRs are opinions of the ability of entities to honour the uncollateralised portion of non-debt counterparty financial liabilities (CRR liabilities) and also reflect the expected financial losses in the event such liabilities are not honoured. CRR liabilities typically relate to transactions with unrelated parties. Examples of CRR liabilities include the uncollateralised portion of payables arising from derivatives transactions and the uncollateralised portion of liabilities under sale and repurchase agreements. CRRs are not applicable to funding commitments or other obligations associated with covered bonds, letters of credit, guarantees, servicer and trustee obligations, and other similar obligations that arise from a bank performing its essential operating functions

#### SkandiaBanken's CRRs are positioned at Aa3/P-1

The CRRs are positioned three notches above SkandiaBanken's Adjusted BCA of a3, reflecting the extremely low loss given failure from the high volume of instruments that are subordinated to CRR liabilities.

#### Source of facts and figures cited in this report

Unless noted otherwise, we have sourced data relating to systemwide trends and market shares from the central bank. Bank-specific figures originate from the banks' reports and Moody's Banking Financial Metrics. All figures are based on our own chart of accounts and may be adjusted for analytical purposes. Please refer to the document <u>Financial Statement Adjustments in the Analysis of Financial Institutions</u>, published on 9 August 2018.

# Rating methodology and scorecard factors

Exhibit 5

SkandiaBanken AB

Macro Factors						
Weighted Macro Profile Strong +	100%					
Factor	Historic Ratio	Initial Score	Expected Trend	Assigned Score	Key driver #1	Key driver #2
Solvency						
Asset Risk						
Problem Loans / Gross Loans	0.1%	aa1	$\leftarrow \rightarrow$	a1	Sector concentration	Loan growth
Capital						
Tangible Common Equity / Risk Weighted Assets (Basel III - transitional phase-in)	18.0%	aa2	$\downarrow\downarrow$	a1	Expected trend	
Profitability						
Net Income / Tangible Assets	0.1%	b1	$\leftarrow \rightarrow$	b3	Return on assets	
Combined Solvency Score		a1		baa1		
Liquidity						
Funding Structure						
Market Funds / Tangible Banking Assets	22.5%	baa1	1	a3	Market funding quality	
Liquid Resources						
Liquid Banking Assets / Tangible Banking Assets	15.6%	baa2	$\leftarrow \rightarrow$	baa2	Stock of liquid assets	
Combined Liquidity Score		baa1		baa1		
Financial Profile				baa1		
Qualitative Adjustments				Adjustment		
Business Diversification				-1		
Opacity and Complexity				0		
Corporate Behavior				0		
Total Qualitative Adjustments				-1		
Sovereign or Affiliate constraint				Aaa		
BCA Scorecard-indicated Outcome - Range				baa1 - baa3		
Assigned BCA	baa2					
Affiliate Support notching	2					
Adjusted BCA				a3		

Balance Sheet	in-scope	% in-scope	at-failure	% at-failure	
	(SEK Million)	•	(SEK Million)		
Other liabilities	28,662	36.0%	31,530	39.6%	
Deposits	40,973	51.5%	38,105	47.9%	
Preferred deposits	36,876	46.3%	35,032	44.0%	
Junior deposits	4,097	5.1%	3,073	3.9%	
Senior unsecured bank debt	6,683	8.4%	6,683	8.4%	
Junior subordinated bank debt	900	1.1%	900	1.1%	
Equity	2,388	3.0%	2,388	3.0%	
Total Tangible Banking Assets	79,606	100.0%	79,606	100.0%	

Debt Class	De Jure	re waterfall De Facto waterfall		Not	Notching		Assigned	Additional Preliminary		
		ordinatio	Instrument on volume +	ordination	-	De Facto	Notching Guidance		Notching	g Rating Assessment
	subordination	on	subordinatio	on			vs. Adjusted BCA			
Counterparty Risk Rating	16.4%	16.4%	16.4%	16.4%	3	3	3	3	0	aa3
Counterparty Risk Assessment	16.4%	16.4%	16.4%	16.4%	3	3	3	3	0	aa3 (cr)
Deposits	16.4%	4.1%	16.4%	12.5%	2	3	2	1	0	a2

Instrument Class	Loss Given	Additional I	Preliminary Rating	Government	Local Currency	Foreign
	Failure notching	notching	Assessment	Support notching	Rating	Currency
						Rating
Counterparty Risk Rating	3	0	aa3	0	Aa3	Aa3
Counterparty Risk Assessment	3	0	aa3 (cr)	0	Aa3(cr)	
Deposits	1	0	a2	0	A2	A2

<sup>[1]</sup> Where dashes are shown for a particular factor (or sub-factor), the score is based on non-public information. Source: Moody's Investors Service

# **Ratings**

#### Exhibit 6

Category	Moody's Rating
SKANDIABANKEN AB	
Outlook	Stable
Counterparty Risk Rating	Aa3/P-1
Bank Deposits	A2/P-1
Baseline Credit Assessment	baa2
Adjusted Baseline Credit Assessment	a3
Counterparty Risk Assessment	Aa3(cr)/P-1(cr)
PARENT: SKANDIA INSURANCE COMPANY LTD.	
Outlook	Stable
Insurance Financial Strength	A2
Source: Moody's Investors Service	

### **Endnotes**

1 The bank ratings shown in this report are the bank's deposit rating, senior unsecured debt rating (where available) and Baseline Credit Assessment

© 2020 Moody's Corporation, Moody's Investors Service, Inc., Moody's Analytics, Inc. and/or their licensors and affiliates (collectively, "MOODY'S"). All rights reserved.

CREDIT RATINGS ISSUED BY MOODY'S INVESTORS SERVICE, INC. AND/OR ITS CREDIT RATINGS AFFILIATES ARE MOODY'S CURRENT OPINIONS OF THE RELATIVE FUTURE CREDIT RISK OF ENTITIES, CREDIT COMMITMENTS, OR DEBT OR DEBT-LIKE SECURITIES, AND MATERIALS, PRODUCTS, SERVICES AND INFORMATION PUBLISHED BY MOODY'S (COLLECTIVELY, "PUBLICATIONS") MAY INCLUDE SUCH CURRENT OPINIONS. MOODY'S INVESTORS SERVICE DEFINES CREDIT RISK AS THE RISK THAT AN ENTITY MAY NOT MEET ITS CONTRACTUAL FINANCIAL OBLIGATIONS AS THEY COME DUE AND ANY ESTIMATED FINANCIAL LOSS IN THE EVENT OF DEFAULT OR IMPAIRMENT. SEE MOODY'S RATING SYMBOLS AND DEFINITIONS PUBLICATION FOR INFORMATION ON THE TYPES OF CONTRACTUAL FINANCIAL OBLIGATIONS ADDRESSED BY MOODY'S INVESTORS SERVICE CREDIT RATINGS. CREDIT RATINGS DO NOT ADDRESS ANY OTHER RISK, INCLUDING BUT NOT LIMITED TO: LIQUIDITY RISK, MARKET VALUE RISK, OR PRICE VOLATILITY. CREDIT RATINGS, NON-CREDIT ASSESSMENTS ("ASSESSMENTS"), AND OTHER OPINIONS INCLUDED IN MOODY'S PUBLICATIONS ARE NOT STATEMENTS OF CURRENT OR HISTORICAL FACT. MOODY'S PUBLICATIONS MAY ALSO INCLUDE QUANTITATIVE MODEL-BASED ESTIMATES OF CREDIT RISK AND RELATED OPINIONS OR COMMENTARY PUBLISHED BY MOODY'S ANALYTICS, INC. AND/OR ITS AFFILIATES. MOODY'S CREDIT RATINGS, ASSESSMENTS, OTHER OPINIONS AND PUBLICATIONS AND PUBLICATIONS AND PUBLICATIONS ARE NOT AND DO NOT PROVIDE RECOMMENDATIONS OF PURCHASE, SELL, OR HOLD PARTICULAR SECURITIES. MOODY'S CREDIT RATINGS, ASSESSMENTS, OTHER OPINIONS AND PUBLICATIONS AND PUBLICATIONS WITH THE EXPECTATION AND UNDERSTANDING THAT EACH INVESTOR WILL, WITH DUE CARE, MAKE ITS OWN STUDY AND EVALUATION OF EACH SECURITY THAT IS UNDER CONSIDERATION FOR PURCHASE, HOLDING, OR SALE.

MOODY'S CREDIT RATINGS, ASSESSMENTS, OTHER OPINIONS, AND PUBLICATIONS ARE NOT INTENDED FOR USE BY RETAIL INVESTORS AND IT WOULD BE RECKLESS AND INAPPROPRIATE FOR RETAIL INVESTORS TO USE MOODY'S CREDIT RATINGS, ASSESSMENTS, OTHER OPINIONS OR PUBLICATIONS WHEN MAKING AN INVESTMENT DECISION. IF IN DOUBT YOU SHOULD CONTACT YOUR FINANCIAL OR OTHER PROFESSIONAL ADVISER. ALL INFORMATION CONTAINED HEREIN IS PROTECTED BY LAW, INCLUDING BUT NOT LIMITED TO, COPYRIGHT LAW, AND NONE OF SUCH INFORMATION MAY BE COPIED OR OTHERWISE REPRODUCED, REPACKAGED, FURTHER TRANSMITTED, TRANSFERRED, DISSEMINATED, REDISTRIBUTED OR RESOLD, OR STORED FOR SUBSEQUENT USE FOR ANY SUCH PURPOSE, IN WHOLE OR IN PART, IN ANY FORM OR MANNER OR BY ANY MEANS WHATSOEVER, BY ANY PERSON WITHOUT MOODY'S PRIOR WRITTEN CONSENT.

MOODY'S CREDIT RATINGS, ASSESSMENTS, OTHER OPINIONS AND PUBLICATIONS ARE NOT INTENDED FOR USE BY ANY PERSON AS A BENCHMARK AS THAT TERM IS DEFINED FOR REGULATORY PURPOSES AND MUST NOT BE USED IN ANY WAY THAT COULD RESULT IN THEM BEING CONSIDERED A BENCHMARK.

All information contained herein is obtained by MOODY'S from sources believed by it to be accurate and reliable. Because of the possibility of human or mechanical error as well as other factors, however, all information contained herein is provided "AS IS" without warranty of any kind. MOODY'S adopts all necessary measures so that the information it uses in assigning a credit rating is of sufficient quality and from sources MOODY'S considers to be reliable including, when appropriate, independent third-party sources. However, MOODY'S is not an auditor and cannot in every instance independently verify or validate information received in the rating process or in preparing its Publications.

To the extent permitted by law, MOODY'S and its directors, officers, employees, agents, representatives, licensors and suppliers disclaim liability to any person or entity for any indirect, special, consequential, or incidental losses or damages whatsoever arising from or in connection with the information contained herein or the use of or inability to use any such information, even if MOODY'S or any of its directors, officers, employees, agents, representatives, licensors or suppliers is advised in advance of the possibility of such losses or damages, including but not limited to: (a) any loss of present or prospective profits or (b) any loss or damage arising where the relevant financial instrument is not the subject of a particular credit rating assigned by MOODY'S.

To the extent permitted by law, MOODY'S and its directors, officers, employees, agents, representatives, licensors and suppliers disclaim liability for any direct or compensatory losses or damages caused to any person or entity, including but not limited to by any negligence (but excluding fraud, willful misconduct or any other type of liability that, for the avoidance of doubt, by law cannot be excluded) on the part of, or any contingency within or beyond the control of, MOODY'S or any of its directors, officers, employees, agents, representatives, licensors or suppliers, arising from or in connection with the information contained herein or the use of or inability to use any such information.

NO WARRANTY, EXPRESS OR IMPLIED, AS TO THE ACCURACY, TIMELINESS, COMPLETENESS, MERCHANTABILITY OR FITNESS FOR ANY PARTICULAR PURPOSE OF ANY CREDIT RATING, ASSESSMENT, OTHER OPINION OR INFORMATION IS GIVEN OR MADE BY MOODY'S IN ANY FORM OR MANNER WHATSOEVER.

Moody's Investors Service, Inc., a wholly-owned credit rating agency subsidiary of Moody's Corporation ("MCO"), hereby discloses that most issuers of debt securities (including corporate and municipal bonds, debentures, notes and commercial paper) and preferred stock rated by Moody's Investors Service, Inc. have, prior to assignment of any credit rating, agreed to pay to Moody's Investors Service, Inc. for credit ratings opinions and services rendered by it fees ranging from \$1,000 to approximately \$2,700,000. MCO and Moody's investors Service also maintain policies and procedures to address the independence of Moody's Investors Service credit ratings and credit rating processes. Information regarding certain affiliations that may exist between directors of MCO and rated entities, and between entities who hold credit ratings from Moody's Investors Service and have also publicly reported to the SEC an ownership interest in MCO of more than 5%, is posted annually at <a href="https://www.moodys.com">www.moodys.com</a> under the heading "Investor Relations — Corporate Governance — Director and Shareholder Affiliation Policy."

Additional terms for Australia only: Any publication into Australia of this document is pursuant to the Australian Financial Services License of MOODY'S affiliate, Moody's Investors Service Pty Limited ABN 61 003 399 657AFSL 336969 and/or Moody's Analytics Australia Pty Ltd ABN 94 105 136 972 AFSL 383569 (as applicable). This document is intended to be provided only to "wholesale clients" within the meaning of section 761G of the Corporations Act 2001. By continuing to access this document from within Australia, you represent to MOODY'S that you are, or are accessing the document as a representative of, a "wholesale client" and that neither you nor the entity you represent will directly or indirectly disseminate this document or its contents to "retail clients" within the meaning of section 761G of the Corporations Act 2001. MOODY'S credit rating is an opinion as to the creditworthiness of a debt obligation of the issuer, not on the equity securities of the issuer or any form of security that is available to retail investors.

Additional terms for Japan only: Moody's Japan K.K. ("MJKK") is a wholly-owned credit rating agency subsidiary of Moody's Group Japan G.K., which is wholly-owned by Moody's Overseas Holdings Inc., a wholly-owned subsidiary of MCO. Moody's SF Japan K.K. ("MSFJ") is a wholly-owned credit rating agency subsidiary of MJKK. MSFJ is not a Nationally Recognized Statistical Rating Organization ("NRSRO"). Therefore, credit ratings assigned by MSFJ are Non-NRSRO Credit Ratings. Non-NRSRO Credit Ratings are assigned by an entity that is not a NRSRO and, consequently, the rated obligation will not qualify for certain types of treatment under U.S. laws. MJKK and MSFJ are credit rating agencies registered with the Japan Financial Services Agency and their registration numbers are FSA Commissioner (Ratings) No. 2 and 3 respectively.

MJKK or MSFJ (as applicable) hereby disclose that most issuers of debt securities (including corporate and municipal bonds, debentures, notes and commercial paper) and preferred stock rated by MJKK or MSFJ (as applicable) have, prior to assignment of any credit rating, agreed to pay to MJKK or MSFJ (as applicable) for credit ratings opinions and services rendered by it fees ranging from JPY125,000 to approximately JPY250,000,000.

MJKK and MSFJ also maintain policies and procedures to address Japanese regulatory requirements.

REPORT NUMBER

1213467

